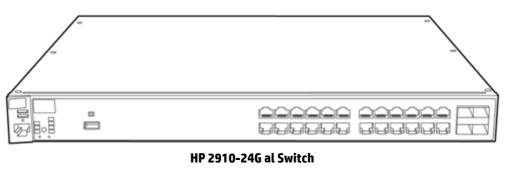
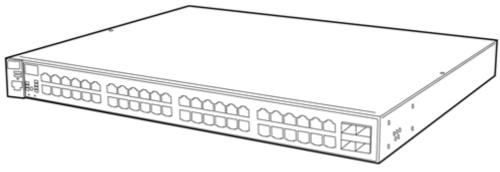
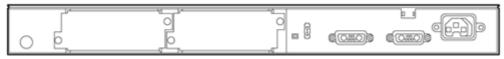
Overview





HP 2910-48G al Switch



HP 2910-48G-PoE+ al Switch

Models

 HP 2910-24G al Switch
 J9145A

 HP 2910-48G al Switch
 J9147A

 HP 2910-24G-PoE+ al Switch
 J9146A

 HP 2910-48G-PoE+ al Switch
 J9148A

Key Features

- High-performance Gigabit Ethernet access switch
- Four optional 10 GbE (CX4 and/or SFP+) ports
- IEEE 802.3af/802.3at functionality (PoE/PoE+)
- Layer 2 and Layer 3 plus static IP and RIP routing
- Lifetime warranty, sFlow, ACLs, and rate limiting



Overview

Product overview

The HP 2910 al Switch Series consists of four switches: the HP 2910-24G al and 2910-24G-PoE+ al Switches with 24 10/100/1000 ports, and the HP 2910-48G al and 2910-48G-PoE+ al Switches with 48 10/100/1000 ports. Each switch has four dual-personality ports for 10/100/1000 or mini-GBIC connectivity. In addition, the 2910 al Switch Series supports up to four optional 10 Gigabit Ethernet (CX4 and/or SFP+) ports, thereby offering the most flexible and easy-to-deploy uplinks in its class. Together with static and RIP IPv4 routing, robust security and management, enterprise-class features, free lifetime warranty, and free software updates, the 2910 series is a cost-effective, scalable solution for customers who are building high-performance networks. These switches can be deployed at enterprise edge and remote branch offices, converged networks, and data center top of rack.

Features and Benefits

Quality of Service (QoS)

- Traffic prioritization (IEEE 802.1p): allows real-time traffic classification into eight priority levels mapped to eight queues
- Layer 4 prioritization: enables prioritization based on TCP/UDP port numbers
- Class of Service (CoS): sets the IEEE 802.1p priority tag based on IP address, IP Type of Service (ToS), Layer 3 protocol, TCP/UDP port number, source port, and DiffServ
- Rate Limiting: per-port ingress enforced maximums

Connectivity

- **10 Gbps Ethernet connectivity**: up to four optional and flexible 10-Gigabit ports (CX4 and/or SFP+), with optional interconnect kit for short-distance connectivity
- IPv6:
 - O IPv6 host: allows the switches to be managed and deployed at the edge of IPv6 networks
 - Dual stack (IPv4/IPv6): provides transition mechanism from IPv4 to IPv6; supports connectivity for both protocols
 - MLD snooping: forwards IPv6 multicast traffic to the appropriate interface; prevents IPv6 multicast traffic from flooding the network
- **IEEE 802.3af Power over Ethernet** (PoE): provides up to 15.4 W per port to IEEE 802.3af-compliant PoE-powered devices such as IP phones, wireless access points, and security cameras
- **IEEE 802.3at Power Over Ethernet Plus**: provides up to 30 W per port to IEEE 802.3 for PoE/PoE+ powered devices such as video IP phones, IEEE 802.11n wireless access points, and advanced pan/zoom/tilt security cameras
- Pre-standard PoE support: detects and provides power to pre-standard PoE devices; see list of supported devices in the product FAQ at: www.hp.com/networking/support
- Auto-MDIX: automatically adjusts for straight-through or crossover cables on all 10/100 and 10/100/1000 ports
- **Dual-personality functionality**: includes four 10/100/1000 ports or SFP slots for optional fiber connectivity such as Gigabit-SX, -LX, -LH, 100-FX, 100-BX, and 1000-BX
- Single IP Address Management: single IP address management for a virtual stack of up to 16 switches

Performance

- **High-performance architecture**: 128 Gbps switching fabric with up to 95 Mpps (24-port switches) and 176 Gbps switching fabric with up to 131 Mpps (48-port switches)
- **Selectable queue configurations**: allows for increased performance by selecting the number of queues and associated memory buffering that best meet the requirements of the network applications

Resiliency and high availability

• IEEE 802.1s Multiple Spanning Tree: provides high link availability in multiple VLAN environments by allowing multiple spanning trees; provides legacy support for IEEE 802.1d and IEEE 802.1w



Overview

- IEEE 802.3ad Link Aggregation Protocol (LACP) and HP port trunking: support up to 24 trunks, each with up to 8 links (ports) per trunk
- Optional redundant power supply: supplies backup power in case of power failure (NOTE: HP 620 Redundant/External Power Supply provides only RPS functionality)

Manageability

- RMON, XRMON, and sFlow: provide advanced monitoring and reporting capabilities for statistics, history, alarms, and events
- **Uni-Directional Link Detection** (UDLD): monitors a link between two switches and blocks the ports on both ends of the link if the link goes down at any point between the two devices
- **Command authorization**: leverages RADIUS to link a custom list of CLI commands to an individual network administrator's login; also provides an audit trail
- Dual flash images: provides independent primary and secondary operating system files for backup while upgrading
- Multiple configuration files: allow multiple configuration files to be stored to a flash image
- Friendly port names: allow assignment of descriptive names to ports
- Find-Fix-Inform: finds and fixes common network problems automatically, then informs administrator
- Software updates: free downloads from the Web
- Troubleshooting: ingress and egress port monitoring enable network problem solving

Layer 2 switching

- VLAN support and tagging: supports IEEE 802.1Q (4,094 VLAN IDs) and 256 VLANs simultaneously
- GARP VLAN Registration Protocol (GVRP): allows automatic learning and dynamic assignment of VLANs
- Jumbo packet support: supports up to 9220-byte frame size to improve the performance of large data transfers
- IEEE 802.1v protocol VLANs: isolate select non-IPv4 protocols automatically into their own VLANs

Layer 3 routing

- Static IP routing: provides manually configured routing; includes ECMP capability
- Routing Information Protocol (RIP): provides RIPv1 and RIPv2 routing

Security

- Multiple user authentication methods:
 - IEEE 802.1X: is an industry-standard method of user authentication using an IEEE 802.1X supplicant on the client in conjunction with a RADIUS server
 - **Web-based authentication**: is similar to IEEE 802.1X and provides a browser-based environment to authenticate clients that do not support the IEEE 802.1X supplicant
 - MAC-based authentication: authenticates the client with the RADIUS server based on the client's MAC address
- Authentication flexibility:
 - Multiple IEEE 802.1X users per port: provides authentication of up to eight IEEE 802.1X users per port; prevents a user from "piggybacking" on another user's IEEE 802.1X authentication
 - Concurrent IEEE 802.1X and Web or MAC authentication schemes per port: switch port will accept any IEEE 802.1X and either Web or MAC authentications
- Access control lists (ACLs): provide IP Layer 3 filtering based on source/destination IP address/subnet and source/destination
 TCP/UDP port number
- **Identity-driven ACL**: enables implementation of a highly granular and flexible access security policy and VLAN assignment specific to each authenticated network user
- Dynamic ARP protection: blocks ARP broadcasts from unauthorized hosts, preventing eavesdropping or theft of network data
- DHCP protection: blocks DHCP packets from unauthorized DHCP servers, preventing denial-of-service attacks



Overview

- Port monitoring for network threats: provides sampled port traffic using sFlow technology to the HP Network Immunity
 Manager (NIM) application for Network Behavior Anomaly Detection (NBAD) analysis to detect and mitigate threats at the port
 where the threat originated
- Source-port filtering: allows only specified ports to communicate with each other
- RADIUS/TACACS+: eases switch management security administration by using a password authentication server
- **Secure shell**: encrypts all transmitted data for secure remote CLI access over IP networks
- **Secure FTP**: allows secure file transfer to and from the switch; protects against unwanted file downloads or unauthorized copying of a switch configuration file
- Secure Sockets Layer (SSL): encrypts all HTTP traffic, allowing secure access to the browser-based management GUI in the switch
- Port security: allows access only to specified MAC addresses, which can be learned or specified by the administrator
- MAC address lockout: prevents particular configured MAC addresses from connecting to the network
- Switch management logon security: helps secure switch CLI logon by optionally requiring either RADIUS or TACACS+ authentication
- STP BPDU port protection: blocks Bridge Protocol Data Units (BPDUs) on ports that do not require BPDUs, preventing forged BPDU attacks
- **USB Secure Autorun** (requires HP PCM+): deploys, diagnoses, and updates a switch using a USB flash drive; works with a secure credential to prevent tampering
- STP Root Guard: protects the root bridge from malicious attacks or configuration mistakes
- Custom banner: displays security policy when users log in to the switch
- Per-port broadcast throttling: selectively configures broadcast control on heavy traffic port uplinks

Convergence

- IP multicast snooping and data-driven IGMP: automatically prevent flooding of IP multicast traffic
- **LLDP-MED** (Media Endpoint Discovery): is a standard extension of LLDP that stores values for parameters such as QoS and VLAN to automatically configure network devices such as IP phones
- **IEEE 802.1AB Link Layer Discovery Protocol** (LLDP): is an automated device discovery protocol that provides easy mapping of network management applications
- **PoE and PoE+ allocations**: support multiple methods (automatic, IEEE 802.3at dynamic, LLDP-MED fine-grain, IEEE 802.3af device class, or user specified) to allocate and manage PoE/PoE+ power for more efficient energy savings

Monitor and diagnostics

• Port mirroring: enables traffic on a port to be simultaneously sent to a network analyzer for monitoring

Warranty and support

- **Lifetime warranty**: for as long as you own the product with advance replacement and next-business-day delivery (available in most countries)†
- **Electronic and telephone support**: limited electronic and telephone support is available from HP; to reach our support centers, refer to www.hp.com/networking/contact-support; for details on the duration of support provided with your product purchase, refer to www.hp.com/networking/warrantysummary
- **Software releases**: to find software for your product, refer to www.hp.com/networking/support; for details on the software releases available with your product purchase, refer to www.hp.com/networking/warrantysummary

the warranty includes repair or replacement of hardware for as long as you own the product, with next business day advance replacement (available in most countries). The disk drive included with HP AllianceOne Advanced Services and Services zl Modules, HP Threat Management Services zl Module, HP AllianceOne Extended zl Module with Riverbed Steelhead, HP MSM765zl Mobility Controller and HP Survivable Branch Communication zl Module powered by Microsoft Lync has a five-year hardware warranty. For details, refer to



Overview

the Software license and hardware warranty statements at www.hp.com/networking/warranty.



Configuration

Build To Order: BTO is a standalone unit with no integration. BTO products ship standalone are not part of a CTO or Rack-Shippable solution.

| •• | |
|---|---|
| HP 2910-24G al Switch 20 autosensing 10/100/1000 port 4 dual-personality ports min=0 \ max=4 SFP Transceivers 2 - Module Slots 1U - Height | J9145A See Configuration Note:1, 2, 3 |
| PDU Cable NA/MEX/TW/JP • C15 PDU Jumper Cord (NA/MEX/TW/JP) | J9145A#B2B |
| PDU Cable ROW • C15 PDU Jumper Cord (ROW) | J9145A#B2C |
| HP 2910-48G al Switch • 44 autosensing 10/100/1000 port • 4 dual-personality ports • min=0 \ max=4 SFP Transceivers • 2 - Module Slots • 1U - Height | J9147A See Configuration Note:1, 2, 3 |
| PDU Cable NA/MEX/TW/JP • C15 PDU Jumper Cord (NA/MEX/TW/JP) | J9147A#B2B |
| PDU Cable ROW • C15 PDU Jumper Cord (ROW) | J9147A#B2C |
| HP 2910-24G-PoE+ al Switch 20 autosensing 10/100/1000 port 4 dual-personality ports min=0 \ max=4 SFP Transceivers 2 - Module Slots 1U - Height | J9146A See Configuration Note:1, 2, 3 |
| PDU Cable NA/MEX/TW/JP • C15 PDU Jumper Cord (NA/MEX/TW/JP) | J9146A#B2B |
| PDU Cable ROW | J9146A#B2C |



• C15 PDU Jumper Cord (ROW)

HP 2910-48G-PoE+ al Switch

J9148A

Configuration

 44 autosensing 10/100/1000 port See Configuration Note:1, 2, 3

• 4 dual-personality ports

- min=0 \ max=4 SFP Transceivers
- 2 Module Slots
- 1U Height

PDU Cable NA/MEX/TW/JP

J9148A#B2B

C15 PDU Jumper Cord (NA/MEX/TW/JP)

PDU Cable ROW J9148A#B2C

C15 PDU Jumper Cord (ROW)

Configuration Rules:

Note 1 The following Transceivers install into this switch:

| HP X111 100M SFP LC FX Transceiver | J9054C |
|--|--------|
| HP X112 100M SFP LC BX-D Transceiver | J9099B |
| HP X112 100M SFP LC BX-U Transceiver | J9100B |
| HP X121 1G SFP LC LH Transceiver | J4860C |
| HP X121 1G SFP LC LX Transceiver | J4859C |
| HP X121 1G SFP LC SX Transceiver | J4858C |
| HP X122 1G SFP LC BX-D Transceiver | J9142B |
| HP X122 1G SFP LC BX-U Transceiver | J9143B |
| HP X132 10G SFP+ LC SR Transceiver | J9150A |
| HP X132 10G SFP+ LC LR Transceiver | J9151A |
| HP X132 10G SFP+ LC LRM Transceiver | J9152A |
| HP X242 SFP+ SFP+ 1m Direct Attach Cable | J9281B |
| HP X242 SFP+ SFP+ 3m Direct Attach Cable | J9283B |
| HP X242 SFP+ SFP+ 7m Direct Attach Cable | J9285B |
| HP X244 XFP SFP+ 1m Direct Attach Cable | J9300A |
| HP X244 XFP SFP+ 3m Direct Attach Cable | J9301A |
| HP X244 XFP SFP+ 5m Direct Attach Cable | J9302A |
| HP X242 SFP+ 10m DAC Cable | J9286B |
| HP X242 SFP+ 15m DAC Cable | J9287B |

Note 2 Localization required. (See Localization Menu for list.)

Note 3 Localization required on orders without #B2B or #B2C options.

Remarks:

Drop down under power supply should offer the following options and results:

Switch/Router/Power Supply to PDU Power Cord - #B2B in North America, Mexico, Taiwan, and

Japan or #B2C ROW. (Watson Default B2B or B2C for Rack Level CTO)

Switch/Router/Power Supply to Wall Power Cord - Localized Option (Watson Default for BTO and

Box Level CTO)



Configuration

Factory Racked Models

| HP 2910-24G al Switch 20 autosensing 10/100/1000 port 4 dual-personality ports min=0 \ max=4 SFP Transceivers 2 - Module Slots 1U - Height | J9145A See Configuration Note:1, 2 |
|---|---|
| HP 2910-24G Fact Integrated al Switch | J9145AZ See Configuration Note:1, 2 |
| PDU Cable NA/MEX/TW/JP • C15 PDU Jumper Cord (NA/MEX/TW/JP) | J9145A#B2B |
| PDU Cable ROW • C15 PDU Jumper Cord (ROW) | J9145A#B2C |
| HP 2910-48G al Switch • 44 autosensing 10/100/1000 port • 4 dual-personality ports • min=0 \ max=4 SFP Transceivers • 2 - Module Slots • 1U - Height | J9147A See Configuration Note:1, 2 |
| HP 2910-48G Factory Integrated al Switch | J9147AZ See Configuration Note:1, 2 |
| PDU Cable NA/MEX/TW/JP • C15 PDU Jumper Cord (NA/MEX/TW/JP) | J9147A#B2B |
| PDU Cable ROW • C15 PDU Jumper Cord (ROW) | J9147A#B2C |
| HP 2910-24G-PoE+ al Switch 20 autosensing 10/100/1000 port 4 dual-personality ports min=0 \ max=4 SFP Transceivers 2 - Module Slots 1U - Height | J9146A See Configuration Note:1, 2 |



HP 2910-24G-PoE+ Fact Integ al Switch

J9146AZ See Configuration Note:1, 2

Configuration

PDU Cable NA/MEX/TW/JP J9146A#B2B

C15 PDU Jumper Cord (NA/MEX/TW/JP)

PDU Cable ROW J9146A#B2C

• C15 PDU Jumper Cord (ROW)

HP 2910-48G-PoE+ al Switch J9148A

- 44 autosensing 10/100/1000 port
 4 dual-personality ports
 See Configuration
 Note:1, 2
- min=0 \ max=4 SFP Transceivers
- 2 Module Slots
- 1U Height

HP 2910-48G-PoE+ Fact Integ al Switch

J9148AZ

See Configuration Note:1, 2

PDU Cable NA/MEX/TW/JP J9148A#B2B

C15 PDU Jumper Cord (NA/MEX/TW/JP)

PDU Cable ROW J9148A#B2C

• C15 PDU Jumper Cord (ROW)

Configuration Rules:

Note 1 The following Transceivers install into this switch:

| HP X111 100M SFP LC FX Transceiver | J9054C |
|--|--------|
| HP X112 100M SFP LC BX-D Transceiver | J9099B |
| HP X112 100M SFP LC BX-U Transceiver | J9100B |
| HP X121 1G SFP LC LH Transceiver | J4860C |
| HP X121 1G SFP LC LX Transceiver | J4859C |
| HP X121 1G SFP LC SX Transceiver | J4858C |
| HP X122 1G SFP LC BX-D Transceiver | J9142B |
| HP X122 1G SFP LC BX-U Transceiver | J9143B |
| HP X132 10G SFP+ LC SR Transceiver | J9150A |
| HP X132 10G SFP+ LC LR Transceiver | J9151A |
| HP X132 10G SFP+ LC LRM Transceiver | J9152A |
| HP X242 SFP+ SFP+ 1m Direct Attach Cable | J9281B |
| HP X242 SFP+ SFP+ 3m Direct Attach Cable | J9283B |
| HP X242 SFP+ SFP+ 7m Direct Attach Cable | J9285B |
| HP X244 XFP SFP+ 1m Direct Attach Cable | J9300A |
| HP X244 XFP SFP+ 3m Direct Attach Cable | J9301A |
| HP X244 XFP SFP+ 5m Direct Attach Cable | J9302A |
| HP X242 SFP+ 10m DAC Cable | J9286B |
| HP X242 SFP+ 15m DAC Cable | J9287B |
| | |



Configuration

Note 2 If this switch is factory installed in HP Universal Racks, Then the J9583A, J9583A#0D1 or J9583AZ

is required.

AMS then J9583AZ is required. EMEA then J9583A is required.

APD, Japan and China then J9583A#0D1 is required.

CLIC Only - Allow the J9583AZ in all regions.

Internal Power Supplies

Power supplies included in base models.

Enter the following menu selections as integrated to the CTO Model X server above if order is factory built.

Modules

System (std 0 // max=2) User Selection (min 0 / max=2) per Chassis

| HP 2-port 10GbE CX4 al Module | J9149A |
|-------------------------------|--------|
| | |

HP 2p 10GbE CX4 Fact Integrated al Mod J9149AZ

| HP 2-port 10GbE SFP+ al Module | J9008A |
|---|-------------------|
| min=0 \ max=2 SFP+ Transceivers | See Configuration |

min=0 \ max=2 SFP+ Transceivers
 Note:2

HP 2-port 10GbE SFP+ Fact Integ al Mod

J9008AZ

• min=0 \ max=2 SFP+ Transceivers See Configuration

Note:2

HP 10GbE al Switch Interconnect Kit J9165A

HP 10GbE Fact Intg al Switch Intrcon Kit J9165AZ

Configuration Rules:

| Note 7 | TL - f | -11 | Tueseesime | .: | + h: - M - d l |
|--------|--------|----------|--------------|----------------|----------------|
| Note 2 | The r | ottowina | Transceivers | s install into | this Module: |

| HP X132 10G SFP+ LC ER Transceiver | J9153A |
|--|--------|
| HP X132 10G SFP+ LC LR Transceiver | J9151A |
| HP X132 10G SFP+ LC LRM Transceiver | J9152A |
| HP X132 10G SFP+ LC SR Transceiver | J9150A |
| HP X242 SFP+ SFP+ 1m Direct Attach Cable | J9281B |
| HP X242 SFP+ SFP+ 3m Direct Attach Cable | J9283B |
| HP X242 SFP+ SFP+ 7m Direct Attach Cable | J9285B |



Configuration

| HP X244 XFP SFP+ 1m Direct Attach Cable | J9300A |
|---|--------|
| HP X244 XFP SFP+ 3m Direct Attach Cable | J9301A |
| HP X244 XFP SFP+ 5m Direct Attach Cable | J9302A |
| HP X242 SFP+ 10m DAC Cable | J9286B |
| HP X242 SFP+ 15m DAC Cable | J9287B |

Transceivers

SFP Transceivers

| HP X111 100M SFP LC FX Transceiver | J9054C |
|--------------------------------------|--------|
| HP X112 100M SFP LC BX-D Transceiver | J9099B |
| HP X112 100M SFP LC BX-U Transceiver | J9100B |
| HP X121 1G SFP LC LH Transceiver | J4860C |
| HP X121 1G SFP LC SX Transceiver | J4858C |
| HP X121 1G SFP LC LX Transceiver | J4859C |
| HP X122 1G SFP LC BX-D Transceiver | J9142B |
| HP X122 1G SFP LC BX-U Transceiver | J9143B |
| HP X132 10G SFP+ LC SR Transceiver | J9150A |
| HP X132 10G SFP+ LC LR Transceiver | J9151A |
| HP X132 10G SFP+ LC LRM Transceiver | J9152A |

SFP+ Transceivers

| HP X132 10G SFP+ LC SR Transceiver | J9150A |
|---|--------|
| HP X132 10G SFP+ LC LR Transceiver | J9151A |
| HP X132 10G SFP+ LC LRM Transceiver | J9152A |
| HP X132 10G SFP+ LC ER Transceiver | J9153A |
| HP X242 10G SFP+ SFP+ 1m DAC Cable | J9281B |
| HP X242 10G SFP+ SFP+ 3m DAC Cable | J9283B |
| HP X242 10G SFP+ SFP+ 7m DAC Cable | J9285B |
| HP X244 XFP SFP+ 1m Direct Attach Cable | J9300A |
| HP X244 XFP SFP+ 3m Direct Attach Cable | J9301A |
| HP X244 XFP SFP+ 5m Direct Attach Cable | J9302A |
| HP X242 SFP+ 10m DAC Cable | J9286B |
| HP X242 SFP+ 15m DAC Cable | J9287B |

Cables

Multi-Mode Cables

| HP .5m Multi-mode OM3 LC/LC FC Cable | AJ833A |
|--------------------------------------|--------|
| HP 1m Multi-mode OM3 LC/LC FC Cable | AJ834A |
| HP 2 m Multimode OM3 LC/LC FC Cable | AJ835A |



Configuration

| HP 5 m Multimode OM3 LC/LC FC Cable | AJ836A |
|--------------------------------------|--------|
| HP 15 m Multimode OM3 LC/LC FC Cable | AJ837A |
| HP 30 m Multimode OM3 LC/LC FC Cable | AJ838A |
| HP 50 m Multimode OM3 LC/LC FC Cable | AJ839A |
| HP Premier Flex LC/LC OM4 2f 1m Cbl | QK732A |
| HP Premier Flex LC/LC OM4 2f 2m Cbl | QK733A |
| HP Premier Flex LC/LC OM4 2f 5m Cbl | QK734A |
| HP Premier Flex LC/LC OM4 2f 15m Cbl | QK735A |
| HP Premier Flex LC/LC OM4 2f 30m Cbl | QK736A |
| HP Premier Flex LC/LC 0M4 2f 50m Cbl | QK737A |

Switch Enclosure Options

Rack Mount Kit

HP 10GbE al Switch Interconnect Kit J9165A

Used to connect two switches together

Rack Mount Kit

HP X410 1U Univ 4-post Rack Mnt Kit J9583A

See Configuration Note:1, 2

HP X410 1U Integ Univ 4-post Rck Mnt Kit

J9583AZ

See Configuration Note:1

Configuration Rules:

Note 1 If this Mounting Kit is order with #0D1 or Z then it integrates to the HP Universal Rack. (not the

switch)

Note 2 If the J9583A is ordered in EMEA fire the following UNBUILDABLE error:

The J9583A cannot be ordered with option integrated to the Rack in the EMEA region. The Rack

Mount kit must be ordered as BTO using supplier 80CZ."

Software

| HP IDM v3 Software w/500-user License | J9438A |
|---|--------|
| HP IDM v3 additional 1000-user License | J9440A |
| HP IDM v3 Software w/Unltd-user License | J9439A |

External Power supplies



Configuration

HP 620 Redundant/External Power Supply

• Height = 1U

J8696A See Configuration Note:1, 2

HP 630 Red and/or External Power Supply

• Height = 1U

J9443A See Configuration Note:1, 2

Configuration Rules:

Note 1 See HPN Rack Menu for integration details.

Note 2 Localization required. (See Localization Menu for list.)



Technical Specifications

HP 2910-24G al Switch (J9145A)

Ports 20 autosensing 10/100/1000 ports (IEEE 802.3 Type 10BASE-T, IEEE 802.3u Type 100BASE-TX, IEEE

802.3ab Type 1000BASE-T); Media Type: Auto-MDIX; Duplex: 10BASE-T/100BASE-TX: half or full;

1000BASE-T: full only

4 dual-personality ports; each port can be used as either an RJ-45 10/100/1000 port (IEEE 802.3 Type 10Base-T; IEEE 802.3u Type 100Base-TX; IEEE 802.3ab 1000Base-T Gigabit Ethernet) or as a mini-GBIC

slot (for use with mini-GBIC transceivers)

1 RJ-45 serial console port

Supports a maximum of 4 10GbE ports, with optional module

Physical characteristics Dimensions 17.4(w) x 14.4(d) x 1.73(h) in (44.2 x 36.58 x 4.4 cm) (1U height)

Weight 10.92 lb (4.95 kg)

Memory and processor Processor Dual ARM1156T2S @ 515 MHz, 4 MB flash, 1 GB compact flash, 512 MB

SDRAM; packet buffer size: 6 MB

Mounting Mounts in an EIA-standard 19 in. telco rack or equipment cabinet (hardware included); horizontal surface

mounting only

Performance 1000 Mb Latency < 2.9 μs (FIFO 64-byte packets)

10 Gbps Latency < 1.3 μs (FIFO 64-byte packets)

Throughput up to 95 million pps (64-byte packets)

Switching capacity 128 Gbps

Routing table size 2000 entries (IPv4)

MAC address table size 16000 entries

Environment Operating temperature 32°F to 131°F (0°C to 55°C)

Operating relative

humidity

15% to 95% @ 104°F (40°C), noncondensing

Non-operating/ -40°F to 158°F (-40°C to 70°C)

Storage temperature

Non-operating/ 15% to 95% @ 149°F (65°C), noncondensing

Storage relative humidity

Altitude up to 10,000 ft (3 km)

Acoustic Power: 53.5 dB, Pressure: 39.4 dB; DIN 45635T.19 per ISO 7779

Electrical characteristics Description The switch automatically adjusts to any voltage between 100-127 and 200-

240 volts and either 50 or 60 Hz

Maximum heat 279 BTU/hr (295 kJ/hr)

dissipation

Voltage 100-127/200-240 VAC

Current 1.7/0.9 A
Idle power 49 W
Maximum power rating 82 W
Frequency 50/60 Hz



Technical Specifications

Notes Idle power is the actual power consumption of the device with no ports

connected.

Maximum power rating and maximum heat dissipation are the worst-case theoretical maximum numbers provided for planning the infrastructure with fully loaded PoE (if equipped), 100% traffic, all ports plugged in, and all

modules populated.

Safety EN 60950/IEC 60950; CAN/CSA 22.2 No. 60950; EN 60825; UL 60950

Emissions FCC part 15 Class A; EN 55022/CISPR-22 Class A; VCCI Class A

Immunity EN EN 55024, CISPR 24

ESD IEC 61000-4-2; 4 kV CD, 8 kV AD

Radiated IEC 61000-4-3; 3 V/m

EFT/Burst IEC 61000-4-4; 1.0 kV (power line), 0.5 kV (signal line) **Surge** IEC 61000-4-5; 1 kV / 2 kV AC, 1 kV signal, 0.5 kV DC

 Conducted
 IEC 61000-4-6; 3 V

 Power frequency
 IEC 61000-4-8; 1 A/m

magnetic field

Voltage dips and IEC 61000-4-11; > 95% reductions, 0.5 period; 30% reduction, 25 periods

interruptions

Harmonics IEC 61000-3-2 **Flicker** IEC 61000-3-3

Management

HP PCM+; HP PCM; command-line interface; Web browser; out-of-band management (serial RS-232C)

Notes

When using mini-GBICs with this product, mini-GBICs with revision "B" or later (product number ends with

the letter "B" or later, e.g., J4858B, J4859C) are required.

Services 3-year, 4-hour onsite, 13x5 coverage for hardware (U2855E)

3-year, 4-hour onsite, 24x7 coverage for hardware (U2856E)

3-year, 4-hour onsite, 24x7 coverage for hardware, 24x7 software phone support (U6304E)

3-year, 24x7 SW phone support, software updates (UE262E)

Installation with minimum configuration, system-based pricing (U4826E) Installation with HP-provided configuration, system-based pricing (U4830E)

4-year, 4-hour onsite, 13x5 coverage for hardware (UR868E) 4-year, 4-hour onsite, 24x7 coverage for hardware (UR869E)

4-year, 4-hour onsite, 24x7 coverage for hardware, 24x7 software phone (UR870E)

4-year, 24x7 SW phone support, software updates (UR871E) 5-year, 4-hour onsite, 13x5 coverage for hardware (UR872E) 5-year, 4-hour onsite, 24x7 coverage for hardware (UR873E)

5-year, 4-hour onsite, 24x7 coverage for hardware, 24x7 software phone (UR874E)

5-year, 24x7 SW phone support, software updates (UR875E)

3 Yr 6 hr Call-to-Repair Onsite (UW356E) 4 Yr 6 hr Call-to-Repair Onsite (UW357E) 5 Yr 6 hr Call-to-Repair Onsite (UW358E)

1-year, 6 hour Call-To-Repair Onsite for hardware (HR893E) 1-year, 24x7 software phone support, software updates (HR892E)

1-year, 24x7 software phone support, software updates + Next Business Day Hardware Exchange (HS610E)

1-year, 24x7 software phone support, software updates + 4 hour hardware exchange (HS611E) 3-year, 24x7 software phone support, software updates + Next Business Day Hardware Exchange

Technical Specifications

(HS612E)

3-year, 24x7 software phone support, software updates + 4 hour Hardware Exchange (HS613E) 4-year, 24x7 software phone support, software updates + Next Business Day Hardware Exchange (HS614E)

4-year, 24x7 software phone support, software updates + 4 hour Hardware Exchange (HS615E) 5-year, 24x7 software phone support, software updates + Next Business Day Hardware Exchange (HS616E)

5-year, 24x7 software phone support, software updates + 4 hour Hardware Exchange (HS617E)

Refer to the HP website at: www.hp.com/networking/services for details on the service-level descriptions and product numbers. For details about services and response times in your area, please contact your local HP sales office.

HP 2910-48G al Switch (J9147A)

Ports 44 autosensing 10/100/1000 ports (IEEE 802.3 Type 10BASE-T, IEEE 802.3u Type 100BASE-TX, IEEE

802.3ab Type 1000BASE-T); Media Type: Auto-MDIX; Duplex: 10BASE-T/100BASE-TX: half or full;

1000BASE-T: full only

4 dual-personality ports; each port can be used as either an RJ-45 10/100/1000 port (IEEE 802.3 Type 10Base-T; IEEE 802.3u Type 100Base-TX; IEEE 802.3ab 1000Base-T Gigabit Ethernet) or as a mini-GBIC

slot (for use with mini-GBIC transceivers)

1 RJ-45 serial console port

Supports a maximum of 4 10GbE ports, with optional module

Dimensions 17.42(w) x 14.4(d) x 1.73(h) in (44.25 x 36.58 x 4.4 cm) (1U height) Physical characteristics

> Weight 11.2 lb (5.08 kg)

Memory and processor Processor Dual ARM1156T2S @ 515 MHz, 4 MB flash, 1 GB compact flash, 512 MB

SDRAM; packet buffer size: 6 MB

Mounting Mounts in an EIA-standard 19 in. telco rack or equipment cabinet (hardware included); horizontal surface

mounting only

Performance 1000 Mb Latency < 2.9 µs (FIFO 64-byte packets)

> < 1.3 µs (FIFO 64-byte packets) 10 Gbps Latency

Throughput up to 131 million pps

Switching capacity 176 Gbps

Routing table size 2000 entries (IPv4)

MAC address table size 16000 entries

Environment Operating temperature 32°F to 131°F (0°C to 55°C)

Operating relative

humidity

Non-operating/ -40°F to 158°F (-40°C to 70°C)

Storage temperature

Non-operating/ 15% to 95% @ 149°F (65°C), non-condensing

Storage relative humidity

Altitude up to 10,000 ft (3 km)

Acoustic Power: 53.5 dB, Pressure: 39.4 dB; DIN 45635T.19 per ISO 7779

15% to 95% @ 104°F (40°C), non-condensing

Electrical characteristics Achieved Miercom Certified Green Award



Technical Specifications

* Products within this series have achieved sufficient scores in each of the rated criteria to achieve the Miercom Certified Green distinction Award. See the Specifications section of this series for more information.

Description The switch automatically adjusts to any voltage between 100-127 and 200-

240 volts and either 50 or 60 Hz

Maximum heat 356 BTU/hr (376 kJ/hr)

dissipation

Voltage 100-127/200-240 VAC

Current2.1/1.1 AIdle power64 WMaximum power rating105 WFrequency50/60 Hz

Notes Idle power is the actual power consumption of the device with no ports

connected.

Maximum power rating and maximum heat dissipation are the worst-case theoretical maximum numbers provided for planning the infrastructure with fully loaded PoE (if equipped), 100% traffic, all ports plugged in, and all

modules populated.

Safety EN 60950/IEC 60950; CAN/CSA 22.2 No. 60950; EN 60825; UL 60950

Emissions FCC part 15 Class A; EN 55022/CISPR-22 Class A; VCCI Class A

Immunity EN EN 55024, CISPR 24

ESD IEC 61000-4-2; 4 kV CD, 8 kV AD

Radiated IEC 61000-4-3; 3 V/m

EFT/Burst IEC 61000-4-4; 1.0 kV (power line), 0.5 kV (signal line) **Surge** IEC 61000-4-5; 1 kV / 2 kV AC, 1 kV signal, 0.5 kV DC

 Conducted
 IEC 61000-4-6; 3 V

 Power frequency
 IEC 61000-4-8; 1 A/m

magnetic field

Voltage dips and

IEC 61000-4-11; > 95% reductions, 0.5 period; 30% reduction, 25 periods

interruptions

 Harmonics
 IEC 61000-3-2

 Flicker
 IEC 61000-3-3

Management HP PCM+; HP PCM; command-line interface; Web browser; out-of-band management (serial RS-232C)

Notes When using mini-GBICs with this product, mini-GBICs with revision "B" or later (product number ends with

the letter "B" or later, e.g., J4858B, J4859C) are required.

Services 3-year, 4-hour onsite, 13x5 coverage for hardware (H4496E)

3-year, 4-hour onsite, 24x7 coverage for hardware (H2893E)

3-year, 4-hour onsite, 24x7 coverage for hardware, 24x7 software phone support (U6319E)

3-year, 24x7 SW phone support, software updates (UE264E)

Installation with minimum configuration, system-based pricing (U4826E) Installation with HP-provided configuration, system-based pricing (U4830E)

4-year, 4-hour onsite, 13x5 coverage for hardware (UR884E) 4-year, 4-hour onsite, 24x7 coverage for hardware (UR885E)

4-year, 4-hour onsite, 24x7 coverage for hardware, 24x7 software phone (UR886E)



Technical Specifications

4-year, 24x7 SW phone support, software updates (UR887E)

5-year, 4-hour onsite, 13x5 coverage for hardware (UR888E)

5-year, 4-hour onsite, 24x7 coverage for hardware (UR889E)

5-year, 4-hour onsite, 24x7 coverage for hardware, 24x7 software phone (UR890E)

5-year, 24x7 SW phone support, software updates (UR891E)

3 Yr 6 hr Call-to-Repair Onsite (UW365E) 4 Yr 6 hr Call-to-Repair Onsite (UW366E)

5 Yr 6 hr Call-to-Repair Onsite (UW367E)

1-year, 6 hour Call-To-Repair Onsite for hardware (HR898E) 1-year, 24x7 software phone support, software updates (HR897E)

1-year, 4-hour onsite, 24x7 coverage for hardware, 24x7 software phone support and software updates (HR896E)

1-year, 24x7 software phone support, software updates + 4 hour hardware exchange (HS618E) 1-year, 24x7 software phone support, software updates + 4 hour hardware exchange (HS619E) 3-year, 24x7 software phone support, software updates + Next Business Day Hardware Exchange (HS620E)

3-year, 24x7 software phone support, software updates + 4 hour Hardware Exchange (HS621E) 4-year, 24x7 software phone support, software updates + Next Business Day Hardware Exchange (HS622E)

4-year, 24x7 software phone support, software updates + 4 hour Hardware Exchange (HS623E) 5-year, 24x7 software phone support, software updates + Next Business Day Hardware Exchange (HS624E)

5-year, 24x7 software phone support, software updates + 4 hour Hardware Exchange (HS625E)

Refer to the HP website at: www.hp.com/networking/services for details on the service-level descriptions and product numbers. For details about services and response times in your area, please contact your local HP sales office.

HP 2910-24G-PoE+ al Switch (J9146A)

Ports 20 autosensing 10/100/1000 ports (IEEE 802.3 Type 10BASE-T, IEEE 802.3u Type 100BASE-TX, IEEE

802.3ab Type 1000BASE-T); Media Type: Auto-MDIX; Duplex: 10BASE-T/100BASE-TX: half or full;

1000BASE-T: full only

4 dual-personality ports; each port can be used as either an RJ-45 10/100/1000 port (IEEE 802.3 Type 10Base-T; IEEE 802.3u Type 100Base-TX; IEEE 802.3ab 1000Base-T Gigabit Ethernet) or as a mini-GBIC

slot (for use with mini-GBIC transceivers)

1 RJ-45 serial console port

Supports a maximum of 4 10GbE ports, with optional module

Physical characteristics Dimensions 17.4(w) x 14.4(d) x 1.73(h) in (44.2 x 36.58 x 4.39 cm) (1U height)

Weight 12.34 lb (5.6 kg)

Memory and processor Processor Dual ARM1156T2S @ 515 MHz, 4 MB flash, 1 GB compact flash, 512 MB

SDRAM; packet buffer size: 6 MB

Mounting Mounts in an EIA-standard 19 in. telco rack or equipment cabinet (hardware included); horizontal surface

mounting only

Performance 1000 Mb Latency < 2.9 μs (FIFO)

10 Gbps Latency < 1.3 μs (FIFO)

Throughput up to 95 million pps



Technical Specifications

Switching capacity 128 Gbps

Routing table size 2000 entries (IPv4)

MAC address table size 16000 entries

Environment Operating temperature 32°F to 131°F (0°C to 55°C)

Operating relative

humidity

15% to 95% @ 104°F (40°C), non-condensing

Non-operating/ -40°F to 158°F (-40°C to 70°C)

Storage temperature

Non-operating/ 15% to 95% @ 149°F (65°C), non-condensing

Storage relative humidity

Altitude up to 10,000 ft (3 km)

Acoustic Power: 51.5 dB, Pressure: 38.1 dB; DIN 45635T.19 per ISO 7779

Electrical characteristics Description The switch automatically adjusts to any voltage between 100-127 and 200-

240 volts and either 50 or 60 Hz

Maximum heat

dissipation

447 BTU/hr (472 kJ/hr), max. using PoE+

Voltage 100-127/200-240 VAC

Current 6.1/3.1 A
Idle power 65 W
Maximum power rating 490 W
PoE power 382 W
Frequency 50/60 Hz

Notes Idle power is the actual power consumption of the device with no ports

connected.

Maximum power rating and maximum heat dissipation are the worst-case theoretical maximum numbers provided for planning the infrastructure with fully loaded PoE (if equipped), 100% traffic, all ports plugged in, and all

modules populated.

PoE Power is the power supplied by the internal power supply, it is dependent on the type and quantity of power supplies and may be supplemented with the

use of a External Power Supply (EPS).

Safety EN 60950/IEC 60950; CAN/CSA 22.2 No. 60950; EN 60825; UL 60950

Emissions FCC part 15 Class A; EN 55022/CISPR-22 Class A; VCCI Class A

Immunity EN EN 55024, CISPR 24

ESD IEC 61000-4-2; 4 kV CD, 8 kV AD

Radiated IEC 61000-4-3; 3 V/m

EFT/Burst IEC 61000-4-4; 1.0 kV (power line), 0.5 kV (signal line) **Surge** IEC 61000-4-5; 1 kV / 2 kV AC, 1 kV signal, 0.5 kV DC

 Conducted
 IEC 61000-4-6; 3 V

 Power frequency
 IEC 61000-4-8; 1 A/m

magnetic field

Technical Specifications

Voltage dips and IEC 61000-4-11; > 95% reductions, 0.5 period; 30% reduction, 25 periods

interruptions

Harmonics IEC 61000-3-2 **Flicker** IEC 61000-3-3

Management HP PCM+: HP PCM: command-line interface; Web browser; out-of-band management (serial RS-232C)

Notes When using mini-GBICs with this product, mini-GBICs with revision "B" or later (product number ends with

the letter "B" or later, e.g., J4858B, J4859C) are required.

Services 3-year, 4-hour onsite, 13x5 coverage for hardware (U2855E) 3-year, 4-hour onsite, 24x7 coverage for hardware (U2856E)

3-year, 4-hour onsite, 24x7 coverage for hardware, 24x7 software phone support (U6304E)

3-year, 24x7 SW phone support, software updates (UE262E)

Installation with minimum configuration, system-based pricing (U4826E) Installation with HP-provided configuration, system-based pricing (U4830E)

4-year, 4-hour onsite, 13x5 coverage for hardware (UR868E) 4-year, 4-hour onsite, 24x7 coverage for hardware (UR869E)

4-year, 4-hour onsite, 24x7 coverage for hardware, 24x7 software phone (UR870E)

4-year, 24x7 SW phone support, software updates (UR871E) 5-year, 4-hour onsite, 13x5 coverage for hardware (UR872E) 5-year, 4-hour onsite, 24x7 coverage for hardware (UR873E)

5-year, 4-hour onsite, 24x7 coverage for hardware, 24x7 software phone (UR874E)

5-year, 24x7 SW phone support, software updates (UR875E)

3 Yr 6 hr Call-to-Repair Onsite (UW356E) 4 Yr 6 hr Call-to-Repair Onsite (UW357E) 5 Yr 6 hr Call-to-Repair Onsite (UW358E)

-year, 6 hour Call-To-Repair Onsite for hardware (HR893E)

1-year, 24x7 software phone support, software updates (HR892E)

1-year, 24x7 software phone support, software updates + Next Business Day Hardware Exchange (HS610F)

1-year, 24x7 software phone support, software updates + 4 hour hardware exchange (HS611E) 3-year, 24x7 software phone support, software updates + Next Business Day Hardware Exchange (HS612E)

3-year, 24x7 software phone support, software updates + 4 hour Hardware Exchange (HS613E) 4-year, 24x7 software phone support, software updates + Next Business Day Hardware Exchange (HS614E)

4-year, 24x7 software phone support, software updates + 4 hour Hardware Exchange (HS615E) 5-year, 24x7 software phone support, software updates + Next Business Day Hardware Exchange (HS616E)

5-year, 24x7 software phone support, software updates + 4 hour Hardware Exchange (HS617E)

Refer to the HP website at: www.hp.com/networking/services for details on the service-level descriptions and product numbers. For details about services and response times in your area, please contact your local HP sales office.

HP 2910-48G-PoE+ al Switch (J9148A)

Ports 44 autosensing 10/100/1000 ports (IEEE 802.3 Type 10BASE-T, IEEE 802.3u Type 100BASE-TX, IEEE

802.3ab Type 1000BASE-T); Media Type: Auto-MDIX; Duplex: 10BASE-T/100BASE-TX: half or full;

1000BASE-T: full only



Technical Specifications

4 dual-personality ports; each port can be used as either an RJ-45 10/100/1000 port (IEEE 802.3 Type 10Base-T; IEEE 802.3u Type 100Base-TX; IEEE 802.3ab 1000Base-T Gigabit Ethernet) or as a mini-GBIC slot (for use with mini-GBIC transceivers)

1 RJ-45 serial console port

Supports a maximum of 4 10GbE ports, with optional module

Physical characteristics Dimensions 17.42(w) x 14.4(d) x 1.73(h) in (44.25 x 36.58 x 4.39 cm) (1U height)

Weight 12.96 lb (5.88 kg)

Memory and processor Processor Dual ARM1156T2S @ 515 MHz, 4 MB flash, 1 GB compact flash, 512 MB

SDRAM; packet buffer size: 6 MB

Mounting Mounts in an EIA-standard 19 in. telco rack or equipment cabinet (hardware included); horizontal surface

mounting only

Performance 1000 Mb Latency < 2.9 µs (FIFO)

10 Gbps Latency < 1.3 μs (FIFO)

Throughput up to 131 million pps

Switching capacity 176 Gbps

Routing table size 2000 entries (IPv4)

MAC address table size 16000 entries

Environment Operating temperature 32°F to 131°F (0°C to 55°C)

Operating relative

humidity

15% to 95% @ 104°F (40°C), non-condensing

Non-operating/ -40°F to 158°F (-40°C to 70°C)

Storage temperature

Non-operating/ 15% to 95% @ 149°F (65°C), non-condensing

Storage relative humidity

Altitude up to 10,000 ft (3 km)

Acoustic Power: 51.5 dB, Pressure: 38.1 dB; DIN 45635T.19 per ISO 7779

Electrical characteristics Description The switch automatically adjusts to any voltage between 100-127 and 200-

240 volts and either 50 or 60 Hz

Maximum heat 667 BTU/hr (704 kJ/hr), max. using PoE+

dissipation

Voltage 100-127/200-240 VAC

Current 6.4/3.2 A
Idle power 89 W
Maximum power rating 556 W
PoE power 382 W
Frequency 50/60 Hz

Notes Idle power is the actual power consumption of the device with no ports

connected.

Maximum power rating and maximum heat dissipation are the worst-case theoretical maximum numbers provided for planning the infrastructure with fully loaded PoE (if equipped), 100% traffic, all ports plugged in, and all

modules populated.

PoE Power is the power supplied by the internal power supply, it is dependent



Technical Specifications

on the type and quantity of power supplies and may be supplemented with the

use of a External Power Supply (EPS).

Safety EN 60950/IEC 60950; CAN/CSA 22.2 No. 60950; EN 60825; UL 60950

Emissions FCC part 15 Class A; EN 55022/CISPR-22 Class A; VCCI Class A

Immunity EN EN 55024, CISPR 24

ESD IEC 61000-4-2; 4 kV CD, 8 kV AD

Radiated IEC 61000-4-3; 3 V/m

EFT/Burst IEC 61000-4-4; 1.0 kV (power line), 0.5 kV (signal line) **Surge** IEC 61000-4-5; 1 kV / 2 kV AC, 1 kV signal, 0.5 kV DC

Conducted IEC 61000-4-6; 3 V **Power frequency** IEC 61000-4-8; 1 A/m

magnetic field

Voltage dips and IEC 61000-4-11; > 95% reductions, 0.5 period; 30% reduction, 25 periods

interruptions

Harmonics IEC 61000-3-2 **Flicker** IEC 61000-3-3

Management HP PCM+; HP PCM; command-line interface; Web browser; out-of-band management (serial RS-232C)

Notes When using mini-GBICs with this product, mini-GBICs with revision "B" or later (product number ends with

the letter "B" or later, e.g., J4858B, J4859C) are required.

Services 3-year, 4-hour onsite, 13x5 coverage for hardware (H4496E)

3-year, 4-hour onsite, 24x7 coverage for hardware (H2893E)

3-year, 4-hour onsite, 24x7 coverage for hardware, 24x7 software phone support (U6319E)

3-year, 24x7 SW phone support, software updates (UE264E)

Installation with minimum configuration, system-based pricing (U4826E) Installation with HP-provided configuration, system-based pricing (U4830E)

4-year, 4-hour onsite, 13x5 coverage for hardware (UR884E) 4-year, 4-hour onsite, 24x7 coverage for hardware (UR885E)

4-year, 4-hour onsite, 24x7 coverage for hardware, 24x7 software phone (UR886E)

4-year, 24x7 SW phone support, software updates (UR887E) 5-year, 4-hour onsite, 13x5 coverage for hardware (UR888E) 5-year, 4-hour onsite, 24x7 coverage for hardware (UR889E)

5-year, 4-hour onsite, 24x7 coverage for hardware, 24x7 software phone (UR890E)

5-year, 24x7 SW phone support, software updates (UR891E)

3 Yr 6 hr Call-to-Repair Onsite (UW365E) 4 Yr 6 hr Call-to-Repair Onsite (UW366E) 5 Yr 6 hr Call-to-Repair Onsite (UW367E)

1-year, 6 hour Call-To-Repair Onsite for hardware (HR898E) 1-year, 24x7 software phone support, software updates (HR897E)

1-year, 4-hour onsite, 24x7 coverage for hardware, 24x7 software phone support and software updates (HR896E)

1-year, 24x7 software phone support, software updates + 4 hour hardware exchange (HS618E) 1-year, 24x7 software phone support, software updates + 4 hour hardware exchange (HS619E) 3-year, 24x7 software phone support, software updates + Next Business Day Hardware Exchange (HS620E)

3-year, 24x7 software phone support, software updates + 4 hour Hardware Exchange (HS621E) 4-year, 24x7 software phone support, software updates + Next Business Day Hardware Exchange

Technical Specifications

(HS622E)

4-year, 24x7 software phone support, software updates + 4 hour Hardware Exchange (HS623E) 5-year, 24x7 software phone support, software updates + Next Business Day Hardware Exchange (HS624E)

5-year, 24x7 software phone support, software updates + 4 hour Hardware Exchange (HS625E)

Refer to the HP website at: www.hp.com/networking/services for details on the service-level descriptions and product numbers. For details about services and response times in your area, please contact your local HP sales office.

Standards and protocols

(applies to all products in series)

Device management

RFC 1591 DNS (client) HTML and telnet management

General protocols

IEEE 802.1D MAC Bridges IEEE 802.1p Priority IEEE 802.1Q VLANs

IEEE 802.1s Multiple Spanning Trees

IEEE 802.1v VLAN classification by Protocol and

Port

IEEE 802.1w Rapid Reconfiguration of Spanning

rree

IEEE 802.3ad Link Aggregation Control Protocol (LACP)

IEEE 802.3x Flow Control

RFC 768 UDP

RFC 783 TFTP Protocol (revision 2)

RFC 792 ICMP RFC 793 TCP RFC 826 ARP RFC 854 TELNET RFC 868 Time Protocol

RFC 951 BOOTP

RFC 1058 RIPv1

RFC 1350 TFTP Protocol (revision 2)

RFC 2030 Simple Network Time Protocol (SNTP) v4

RFC 2131 DHCP RFC 2453 RIPv2

RFC 3046 DHCP Relay Agent Information Option

IP multicast

RFC 3376 IGMPv3 (host joins only)

IPv6

RFC 1981 IPv6 Path MTU Discovery RFC 2460 IPv6 Specification

RFC 2710 Multicast Listener Discovery (MLD) for

IPv6

RFC 2925 Remote Operations MIB (Ping only)

RFC 3019 MLDv1 MIB

MIBs

RFC 1213 MIB II RFC 1493 Bridge MIB RFC 1724 RIPv2 MIB RFC 2021 RMONv2 MIB RFC 2613 SMON MIB RFC 2618 RADIUS Client MIB

RFC 2620 RADIUS Accounting MIB RFC 2665 Ethernet-Like-MIB

RFC 2668 802.3 MAU MIB

RFC 2674 802.1p and IEEE 802.1Q Bridge MIB

RFC 2737 Entity MIB (Version 2) RFC 2863 The Interfaces Group MIB

RFC 2925 Ping MIB

Network management

IEEE 802.1AB Link Layer Discovery Protocol (LLDP) RFC 2819 Four groups of RMON: 1 (statistics), 2 (history), 3 (alarm) and 9 (events) RFC 3176 sFlow ANSI/TIA-1057 LLDP Media Endpoint Discovery (LLDP-MED) SNMPv1/v2c/v3 XRMON

OoS/CoS

RFC 2474 DiffServ Precedence, including 8 queues/port
RFC 2597 DiffServ Assured Forwarding (AF)
RFC 2598 DiffServ Expedited Forwarding (EF)
Ingress Rate Limiting

Security

IEEE 802.1X Port Based Network Access Control RFC 1492 TACACS+ RFC 2138 RADIUS Authentication RFC 2866 RADIUS Accounting Secure Sockets Layer (SSL)



Technical Specifications

RFC 3315 DHCPv6 (client only)

RFC 3513 IPv6 Addressing Architecture

RFC 3596 DNS Extension for IPv6

RFC 3810 MLDv2 (host joins only)

RFC 4022 MIB for TCP

RFC 4113 MIB for UDP

RFC 4251 SSHv6 Architecture

RFC 4252 SSHv6 Authentication

RFC 4253 SSHv6 Transport Layer

RFC 4254 SSHv6 Connection

RFC 4293 MIB for IP

RFC 4419 Key Exchange for SSH

RFC 4443 ICMPv6

RFC 4541 IGMP & MLD Snooping Switch

RFC 4861 IPv6 Neighbor Discovery

RFC 4862 IPv6 Stateless Address Auto-configuration



Accessories

| HP 2910 al Switch Series | Modules | |
|--------------------------|---|------------|
| accessories | HP 2-port 10GbE CX4 al Module | J9149A |
| | HP 2-port 10GbE SFP+ al Module | J9008A |
| | HP 10-GbE al Switch Interconnect Kit | J9165A |
| | Transceivers | |
| | HP X111 100M SFP LC FX Transceiver | J9054C |
| | HP X112 100M SFP LC BX-D Transceiver | J9099B |
| | HP X112 100M SFP LC BX-U Transceiver | J9100B |
| | HP X132 10G SFP+ LC SR Transceiver | J9150A |
| | HP X132 10G SFP+ LC LR Transceiver | J9151A |
| | HP X132 10G SFP+ LC LRM Transceiver | J9152A |
| | HP X132 10G SFP+ LC ER Transceiver | J9153A |
| | HP X121 1G SFP LC LH Transceiver | J4860C |
| | HP X121 1G SFP LC SX Transceiver | J4858C |
| | HP X121 1G SFP LC LX Transceiver | J4859C |
| | HP X122 1G SFP LC BX-D Transceiver | J9142B |
| | HP X122 1G SFP LC BX-U Transceiver | J9143B |
| | Cables | |
| | HP X242 10G SFP+ to SFP+ 1m Direct Attach Copper Cable | J9281B |
| | HP X242 10G SFP+ to SFP+ 3m Direct Attach Copper Cable | J9283B |
| | HP X242 10G SFP+ to SFP+ 7m Direct Attach Copper Cable | J9285B |
| | HP X242 10G SFP+ to SFP+ 10m Direct Attach Copper Cable | J9286B |
| | HP X242 10G SFP+ to SFP+ 15m Direct Attach Copper Cable | J9287B |
| | HP 0.5 m Multimode OM3 LC/LC Optical Cable | AJ833A |
| | HP 1 m Multimode OM3 LC/LC Optical Cable | AJ834A |
| | HP 2 m Multimode OM3 LC/LC Optical Cable | AJ835A |
| | HP 5 m Multimode OM3 LC/LC Optical Cable | AJ836A |
| | HP 15 m Multimode OM3 LC/LC Optical Cable | AJ837A |
| | HP 30 m Multimode OM3 LC/LC Optical Cable | AJ838A |
| | HP 50 m Multimode OM3 LC/LC Optical Cable | AJ839A |
| | HP Premier Flex LC/LC Multi-mode OM4 2 fiber 1m Cable | QK732A |
| | HP Premier Flex LC/LC Multi-mode OM4 2 fiber 2m Cable | QK733A |
| | HP Premier Flex LC/LC Multi-mode OM4 2 fiber 5m Cable | QK734A |
| | HP Premier Flex LC/LC Multi-mode OM4 2 fiber 15m Cable | QK735A |
| | HP Premier Flex LC/LC Multi-mode OM4 2 fiber 30m Cable | QK736A |
| | HP Premier Flex LC/LC Multi-mode OM4 2 fiber 50m Cable | QK737A |
| | HP BLc SFP+ 0.5m 10GbE Copper Cable | 487649-B21 |
| | HP BLc SFP+ 1m 10GbE Copper Cable | 487652-B21 |
| | HP BLc SFP+ 3m 10GbE Copper Cable | 487655-B21 |



HP BLc SFP+ 5m 10GbE Copper Cable

537963-B21

HP 2910 al Switch Series

QuickSpecs

Accessories

| HP BLc SFP+ 7m 10GbE Copper Cable | 487658-B21 |
|---|------------|
| EPS/RPS | |
| HP 620 Redundant/External Power Supply | J8696A |
| HP 630 Redundant and/or External Power Supply | J9443A |
| Mounting Kit | |
| HP X410 1U Universal 4-post Rack Mounting Kit | J9583A |



Accessory Product Details

NOTE: Details are not available for all accessories. The following specifications were available at the time of publication.

| HP 2-port 10GbE CX4 al | Ports | 2 CX4 10-GbE ports (IEEE 802.3ak Type 10GBASE-CX4); Duplex: full only | |
|-------------------------|--------------------------|---|--|
| Module (J9149A) | Physical characteristics | Dimensions | 4.11(d) x 4.18(w) x 1.4(h) in. (10.44 x 10.62 x 3.56 cm) |
| | | Weight | 0.35 lb. (0.16 kg) |
| | Environment | Operating temperature | 32°F to 122°F (0°C to 50°C) |
| | | Operating relative humidity | 15% to 95% @ 104°F (40°C), noncondensing |
| | | Nonoperating/Storage temperature | -40°F to 158°F (-40°C to 70°C) |
| | | Nonoperating/Storage relative humidity | 15% to 95% @ 149°F (65°C), noncondensing |
| | Cabling | Maximum distance: • 15 m using CX4 cable • 300 m using optical media converters and multimode fiber cable | |
| | Notes | Use CX4 10-GbE cable (0.5 m-15 m) or HP ProCurve 10-GbE CX4 Media Converter (J8439A). No CX4 cables are included with this module. | |
| | Services | Refer to the HP website at: www.hp.com/networking/services for details on the service-level descriptions and product numbers. For details about service and response times in your area, please contact your local HP sales office. | |
| HP 2-port 10GbE SFP+ al | Ports | 2 open 10-GbE SFP+ trans | ceiver slots |
| Module (J9008A) | Physical characteristics | Dimensions | 4.0(d) x 4.18(w) x 1.4(h) in. (10.16 x 10.62 x 3.56 cm) |
| | | Weight | 0.35 lb. (0.16 kg) |
| | Environment | Operating temperature | 32°F to 122°F (0°C to 50°C) |
| | | Operating relative humidity | 15% to 95% @ 104°F (40°C), noncondensing |
| | | Nonoperating/Storage temperature | -40°F to 158°F (-40°C to 70°C) |
| | | Nonoperating/Storage relative humidity | 15% to 95% @ 149°F (65°C), noncondensing |
| | Services | the service-level description | www.hp.com/networking/services for details on ons and product numbers. For details about services r area, please contact your local HP sales office. |

Accessory Product Details

HP 10GbE al Switch Physical characteristics **Dimensions** 4.11(d) x 4.18(w) x 1.4(h) in. (10.44 x 10.62 x 3.56 Interconnect Kit (J9165A)

cm)

Weight 0.31 lb. (0.14 kg)

Environment Operating temperature 32°F to 122°F (0°C to 50°C)

Operating relative

humidity

15% to 95% @ 104°F (40°C), noncondensing

Nonoperating/Storage

temperature

-40°F to 158°F (-40°C to 70°C)

Nonoperating/Storage

15% to 95% @ 149°F (65°C), noncondensing

relative humidity

Notes ProCurve Switch bl 10-GbE Interconnect Kit includes two 1-port 10-GbE CX4

compatible Interconnect modules for short-distance connectivity using the

0.5 m CX4 cable provided.

Services Refer to the HP website at: www.hp.com/networking/services for details on

> the service-level descriptions and product numbers. For details about services and response times in your area, please contact your local HP sales office.

HP X111 100M SFP LC FX

Transceiver (J9054C)

1 LC 100BASE-FX port (IEEE 802.3u Type 100BASE-FX); Duplex: half or full **Ports**

Physical characteristics Dimensions 2.7(d) x 0.54(w) x 0.48(h) in. (6.86 x 1.38 x 1.22

cm)

Weight 0.06 lb. (0.03 kg)

Environment Operating temperature 32°F to 158°F (0°C to 70°C)

Operating relative

humidity

5% to 95%

Nonoperating/Storage

temperature

-40°F to 185°F (-40°C to 85°C)

Nonoperating/Storage

relative humidity

5% to 85%

Altitude up to 10,000 ft. (3 km)

Cabling Cable type:

> 62.5/125 im or 50/125 im (core/cladding) diameter, graded-index, low metal content, multimode fiber optic, complying with ITU-T G.651 and ISO/IEC 793-2

Type A1b or A1a, respectively;

Maximum distance:

• 2 km (full duplex) or 412 m (half duplex)

Notes Transmitter wavelength: 1310nm

Power consumption is 1.1 watt maximum.

For supported platforms and minimum software requirements to support this product, see the document titled "Support for the J9054B 100-FX SFP-LC Transceiver" on the "ProCurve Mini-GBICs and SFPs" Manuals Web page.

Services Refer to the HP website at: www.hp.com/networking/services for details on

> the service-level descriptions and product numbers. For details about services and response times in your area, please contact your local HP sales office.

Accessory Product Details

HP X112 100M SFP LC BX-D Ports

Transceiver (J9099B)

A small form-factor pluggable (SFP) 100Megabit BX (bi-directional)
"downstream" transceiver that provides 100 Mbps full-duplex connectivity up to 10 km on one strand of singlemode fiber. The J9099B connects to the J9100B "upstream"
transceiver, or to any IEEE-standard 100BASE-BX10-U ("upstream") device.

1 LC 100BASE-BX10 port (IEEE 802.3ah Type 100BASE-BX10-D); Duplex: full

only

Dimensions 2.7(d) x 0.55(w) x 0.48(h) in. (6.86 x 1.39 x 1.22

cm

Weight 0.04 lb. (0.03 kg)

Operating temperature 32°F to 158°F (0°C to 70°C) **Operating relative** 0% to 95%, noncondensing

humidity

Nonoperating/Storage -40°F to 185°F (-40°C to 85°C)

temperature

Cabling Type:

Notes

Physical characteristics

Single-mode fiber optic, complying with ITU-T G.652;

Maximum distance:

0.5-10,000 m (single-mode fiber)

Transmit wavelength: 1550 nm. Receive wavelength: 1310 nm.

Power consumption is 1.1 watt maximum.

For supported platforms and minimum software requirements to support this product, see the document titled "Support for the HP BX Transceivers" on the "HP Mini CPICs and SEPS" Manuals Web page

"HP Mini-GBICs and SFPs" Manuals Web page.

The J9099B connects to the J9100B "upstream" transceiver, or to any IEEE-standard 100BASE-BX10-U ("upstream") device. (A 100-BX-D transceiver can only connect to a 100-BX-U product. You cannot connect two 100-BX-D

transceivers together.)

Services Refer to the HP website at www.hp.com/networking/services for details on

the service-level descriptions and product numbers. For details about services and response times in your area, please contact your local HP sales office.

HP X112 100M SFP LC BX-U Ports

Transceiver (J9100B)

A small form-factor

pluggable (SFP) 100-

"upstream" transceiver that provides 100 Mbps

Megabit BX (bi-directional)

full-duplex connectivity up

to 10 km on one strand of

standard 100BASE-BX10-D

singlemode fiber. The

J9100B connects to the

J9099B "downstream" transceiver, or to any IEEE-

("downstream")

1 LC 100BASE-BX10 port (IEEE 802.3ah Type 100BASE-BX10-U); Duplex: full

only

Dimensions 2.7(d) x 0.55(w) x 0.48(h) in. (6.86 x 1.39 x 1.22

cm)

Weight 0.07 lb. (.03 kg)

Operating temperature 32°F to 158°F (0°C to 70°C)
Operating relative 0% to 95%, noncondensing

humidity

Nonoperating/Storage -40°F to 185°F (-40°C to 85°C)

temperature

Cabling Type:

Physical characteristics

Environment

Single-mode fiber optic, complying with ITU-T G.652;

Maximum distance:



device.

Accessory Product Details

0.5-10,000 m (single-mode fiber)

Notes For supported platforms and minimum software requirements to support this

product, see the document titled "Support for the HP BX Transceivers" on the

"HP Mini-GBICs and SFPs" Manuals Web page.

The J9100B connects to the J9099B "downstream" transceiver, or to any IEEEstandard 100BASE-BX10- D ("downstream") device. (A 100-BX-U transceiver can only connect to a 100-BX-D product. You cannot connect two 100-BX-U

transceivers together.)

Transmit wavelength: 1310 nm. Receive wavelength: 1550 nm.

Power consumption is 1.1 watts maximum.

Services Refer to the HP website at www.hp.com/networking/services for details on

> the service-level descriptions and product numbers. For details about services and response times in your area, please contact your local HP sales office.

HP X132 10G SFP+ LC SR Transceiver (J9150A)

supports the 10-Gigabit SR standard, providing 10-

Gigabit connectivity up to

300 m on multimode fiber.

1 LC 10-GbE port (IEEE 802.3ae Type 10Gbase-SR); Duplex: full only Connectivity Connector type LC

Wavelength 850 nm

Ports

A 10-Gigabit transceiver in **Physical characteristics Dimensions** 2.19(d) x 0.54(w) x 0.47(h) in. (5.57 x 1.38 x 1.19 SFP+ form-factor that

Weight 0.04 lb. (0.02 kg)

SFP+ **Transceiver form factor**

Environment Operating temperature 32°F to 158°F (0°C to 70°C)

> Operating relative 0% to 85%, noncondensing

humidity

Nonoperating/Storage -40°F to 185°F (-40°C to 85°C)

temperature

Altitude up to 10,000 ft. (3 km)

Electrical characteristics Power consumption 0.6 W

typical

Power consumption 0.8 W

maximum

Cabling Cable type:

> 62.5/125 µm or 50/125 µm (core/cladding) diameter, graded-index, low metal content, multimode fiber optic, complying with ITU-T G.651 and ISO/IEC 793-2

Type A1b or A1a, respectively;

Maximum distance:

• 2-26m with 62.5 µm multimode cable @ 160 MHz*km

• 2-33m with 62.5 μm multimode cable @ 200 MHz*km

2-66m with 50 μm multimode cable @ 400 MHz*km

• 2-82m with 50 µm multimode cable @ 500 MHz*km

2-300m with 50 µm multimode cable @ 2000 MHz*km

Cable length 2-300m Multi Mode Fiber type



Accessory Product Details

Notes For fiber patch cords, use Ultra Physical Contact (UPC) surface

termination/polish. Angled Physical Contact (APC) is not recommended.

1 LC 10-GbE port (IEEE 802.3ae Type 10Gbase-LR); Duplex: full only

Services Refer to the HP website at: www.hp.com/networking/services for details on

the service-level descriptions and product numbers. For details about services and response times in your area, please contact your local HP sales office.

HP X132 10G SFP+ LC LR Transceiver (J9151A)

A 10-Gigabit transceiver in

SFP+ form-factor that supports the 10-Gigabit LR

standard, providing 10-

10 km on single-mode

fiber.

Gigabit connectivity up to

Ports

Connectivity Connector type LC

connectivity connector type

Wavelength 1310 nm

Physical characteristics Dimensions $2.19(d) \times 0.54(w) \times 0.47(h)$ in. $(5.57 \times 1.38 \times 1.19)$

cm)

Weight 0.04 lb. (.02 kg)

Transceiver form factor SFP+

Environment Operating temperature32°F to 158°F (0°C to 70°C) **Operating relative**0% to 85%, noncondensing

Operating relative humidity

Nonoperating/Storage

tomporature

temperature

Altitude up to Electrical characteristics Power consumption 0.9 W

typical

Power consumption 1 W

maximum

Cabling Cable type:

Low metal content, single-mode fiber-optic, complying with ITU-T G.652 and

-40°F to 185°F (-40°C to 85°C)

up to 10,000 ft. (3 km)

ISO/IEC 793-2 Type B1; Maximum distance:

• 2m-10km with 9/125 μm single-mode cable

Cable length2m to 10kmFiber typeSingle Mode

Notes Conditioning patch cord cables are not supported.

For fiber patch cords, use Ultra Physical Contact (UPC) surface

termination/polish. Angled Physical Contact (APC) is not recommended.

Services Refer to the HP website at: www.hp.com/networking/services for details on

the service-level descriptions and product numbers. For details about services and response times in your area, please contact your local HP sales office.

Accessory Product Details

supports the 10-Gigabit

Gigabit connectivity up to

LRM standard, for 10-

220 m on legacy

multimode fiber.

HP X132 10G SFP+ LC LRM Ports 1 LC 10-GbE port (IEEE 802.3aq Type 10Gbase-LRM); Duplex: full only

Transceiver (J9152A) Connectivity Connector type LC

A 10-Gigabit transceiver in Wavelength 1310 nm

SFP+ form-factor that **Physical characteristics Dimensions** 2.19(d) x 0.54(w) x 0.47(h) in. (5.57 x 1.38 x 1.19

cm)

Weight 0.04 lb. (.02 kg)

Transceiver form factor SFP+

Environment Operating temperature 32°F to 158°F (0°C to 70°C)

Operating relative

humidity

q/Storage -40°F to 185°F (-40°C to 85°C)

Nonoperating/Storage

temperature

-40 F to 165 F (-40 C to 65 C

0% to 85%, noncondensing

Altitude up to 10,000 ft. (3 km)

Electrical characteristics Power consumption 0.7 W

typical

Power consumption 1 W

maximum

Cabling Cable type:

62.5/125 µm or 50/125 µm (core/cladding) diameter, graded-index, low metal content, multimode fiber optic, complying with ITU-T G.651 and ISO/IEC 793-2 Type A1b or A1a, respectively (a mode conditioning patch cord may be needed

in some multimode fiber installations);

Maximum distance:

0.5-220m with 62.5 μm multimode cable @ 160/500 MHz*km

• 0.5-220m with 62.5 µm multimode cable @ 200/500 MHz*km

• 0.5-100m with 50 µm multimode cable @ 400/400 MHz*km

• 0.5-220m with 50 µm multimode cable @ 500/500 MHz*km

• 0.5-220m with 50 µm multimode cable @ 1500/500 MHz*km

Cable length 0.5m to 220m
Fiber type Multi Mode

Notes For OM3 cable (50 µm multimode @ 1500/500 MHz*km), a mode-conditioning

patch cord is not required. Other multimode cables may require modeconditioning patch cords to achieve the maximum distances listed above.

For fiber patch cords, use Ultra Physical Contact (UPC) surface

termination/polish. Angled Physical Contact (APC) is not recommended.

Services Refer to the HP website at: www.hp.com/networking/services for details on

the service-level descriptions and product numbers. For details about services and response times in your area, please contact your local HP sales office.

Accessory Product Details

HP X121 1G SFP LC LH Transceiver (J4860C)

A small form-factor

full-duplex Gigabit solution

up to 70 km on single-

mode fiber.

Ports

1 LC 1000BASE-LH port (no IEEE standard exists for 1550 nm optics); Duplex:

full only

Physical characteristics

Dimensions: 2.17(d) x 0.60(w) x 0.46(h) in. (5.5 x 1.53 x 1.18 cm)

Weight: 0.04 lb. (0.02 kg)

pluggable (SFP) Gigabit LH **Environment** transceiver that provides a

Operating temperature: -40°F to 185°F (-40°C to 85°C)

Operating relative humidity: 0% to 95% @ 77°F (25°C), noncondensing Nonoperating/Storage temperature: -40°F to 185°F (-40°C to 85°C)

Altitude: up to 10,000 ft. (3 km)

Cabling Cable type:

 Low metal content, single-mode fiber-optic, complying with ITU-T G.652 and ISO/IEC 793-2 Type B1;

Maximum distance:

• 10-70,000 m (single-mode fiber)

Notes Power consumption is 0.8 watts typical with 1 watt maximum at 100%

utilization.

For distances less than 20 km, a 10 dB attenuator must be used.

For distances between 20 km and 40 km, a 5 dB attenuator must be used.

Attenuators can be purchased from most cable vendors.

Services Refer to the HP website at www.hp.com/networking/services for details on the

service-level descriptions and product numbers. For details about services and

response times in your area, please contact your local HP sales office.

HP X121 1G SFP LC SX

Transceiver (J4858C)

A small form-factor pluggable (SFP) Gigabit SX transceiver that provides a full-duplex Gigabit solution up to 550 m on multimode fiber.

Ports

Physical characteristics

1 LC 1000BASE-SX port; Duplex: full only

Dimensions: 2.24(d) x 0.54(w) x 0.48(h) in. (5.69 x 1.37 x 1.22 cm)

Weight: 0.04 lb. (0.02 kg) Transceiver form factor: SFP

Environment Operating temperature: 32°F to 158°F (0°C to 70°C)

Operating relative humidity: 5% to 85%, noncondensing

Nonoperating/Storage temperature: -40°F to 203°F (-40°C to 85°C)

Altitude: up to 10,000 ft. (3 km)

Electrical characteristics

Power consumption typical: 0.4 W

Power consumption maximum: 0.7 W

Cabling Type:

 62.5/125 μm or 50/125 μm (core/cladding) diameter, graded-index, low metal content, multimode fiber optic, complying with ITU-T G.651 and ISO/IEC 793-2 Type A1b or A1a, respectively;

Maximum distance:

- 2-220 m (62.5 µm core diameter, 160 MHz*km bandwidth
- 2-275 m (62.5 μm core diameter, 200 MHz*km bandwidth
- 2-500 m (50 µm core diameter, 400 MHz*km bandwidth)
- 2-550 m (50 μm core diameter, 500 MHz*km bandwidth)

Cable length: 2-550m Fiber type: Multi Mode



Accessory Product Details

Services

Refer to the HP website at www.hp.com/networking/services for details on the service-level descriptions and product numbers. For details about services and response times in your area, please contact your local HP sales office.

HP X121 1G SFP LC LX

Transceiver (J4859C)

HP X121 1G SFP LC LX Transceiver: An SFP format gigabit transceiver with LC connectors using LX technology.

Ports

Environment

Cabling

Physical characteristics

1 LC 1000BASE-LX port (IEEE 802.3z Type 1000BASE-LX); Duplex: full only

Dimensions: 2.24(d) x 0.54(w) x 0.486(h) in. (5.69 x 1.37 x 1.23 cm) Weight: 0.04 lb. (0.02 kg)

Operating temperature: 32°F to 158°F (0°C to 70°C) Operating relative humidity: 0% to 85%, noncondensing

Nonoperating/Storage temperature: -40°F to 212°F (-40°C to 100°C)

Altitude: up to 10,000 ft. (3 km)

Type:

• Either single mode or multimode; 62.5/125 μm or 50/125 μm (core/cladding) diameter, graded-index, low metal content, multimode fiber optic, complying with ITU-T G.651 and ISO/IEC 793-2 Type A1b or A1a, respectively; Low metal content, single-mode fiber-optic, complying with ITU-T G.652 and ISO/IEC 793-2 Type B1;

Maximum distance:

- 2-550 m (multimode 62.5 µm core diameter, 500 MHz*km bandwidth)
- 2-550 m (multimode 50 µm core diameter, 400 MHz*km bandwidth)
- 2-550 m (multimode 50 μm core diameter, 500 MHz*km bandwidth)
- 2-10,000 m (single-mode fiber)

Notes

A mode conditioning patch cord may be needed in some multimode fiber

installations.

Wavelength: 1310nm

Power Consumption: < 500mW Typical

Services

Refer to the HP website at www.hp.com/networking/services for details on the service-level descriptions and product numbers. For details about services and

response times in your area, please contact your local HP sales office.

Accessory Product Details

HP X122 1G SFP LC BX-D **Ports**

Transceiver (J9142B)

1 LC 1000BASE-BX10 port (IEEE 802.3ah Type 1000BASE-BX10-D); Duplex:

full only

Physical characteristics A small form-factor

Environment

Dimensions 2.19(d) x 0.54(w) x 0.46(h) in. (5.57 x 1.37 x 1.18

pluggable (SFP) Gigabit-BX

Weight

0.04 lb. (0.02 kg)

(bi-directional) "downstream" transceiver

Operating temperature Operating relative

32°F to 158°F (0°C to 70°C)

that provides a full-duplex Gigabit solution up to 10 km on one strand of

humidity

0% to 95%, non-condensing

single-mode fiber. The J9142B connects to the

Non-operating/ Storage temperature -40°F to 185°F -40°C to 85°C)

J9143B "upstream" transceiver, or to any IEEE-

Single-mode fiber optic, complying with ITU-T G.652;

standard 1000BASE-BX10-U ("upstream") device.

Maximum distance:

0.5-10,000 m (single-mode fiber)

Notes

Cabling

Transmit wavelength: 1490 nm. Receive wavelength: 1310 nm.

Power consumption is 1 watt maximum.

For supported platforms and minimum software requirements to support this product, see the document titled "Support for the HP BX Transceivers" on the "HP Mini-GBICs and SFPs" Manuals Web page.

The J9142B connects to the J9143B "upstream" transceiver, or to any IEEEstandard 1000BASE-BX10-U ("upstream") device. (A 1000-BX-D transceiver can only connect to a 1000-BX-U product. You cannot connect two 1000-BX-D

transceivers together.)

Services

Refer to the HP website at: www.hp.com/networking/services for details on the service-level descriptions and product numbers. For details about services and response times in your area, please contact your local HP sales office.

HP X122 1G SFP LC BX-U

pluggable (SFP) Gigabit-BX

(bi-directional) "upstream"

full-duplex Gigabit solution

up to 10 km on one strand

of single-mode fiber. The

J9143B connects to the

J9142B "downstream"

Transceiver (J9143B)

A small form-factor

Ports

1 LC 1000BASE-BX10 port (IEEE 802.3ah Type 1000BASE-BX10-U); Duplex:

full only

Physical characteristics

Dimensions

2.19(d) x 0.54(w) x 0.46(h) in. (5.57 x 1.37 x 1.18

cm)

transceiver that provides a **Environment**

Weight 0.04 lb. (0.02 kg)

Operating temperature

32°F to 158°F (0°C to 70°C)

Operating relative

0% to 95%, non-condensing

humidity

Non-operating/

-40°F to 185°F -40°C to 85°C)

Storage temperature

transceiver, or to any IEEE- Cabling

Single-mode fiber optic, complying with ITU-T G.652;

D ("downstream")

standard 1000BASE-BX10-

Maximum distance:

0.5-10,000 m (single-mode fiber)

Notes

Transmit wavelength: 1310 nm. Receive wavelength: 1490 nm.



device.

Accessory Product Details

For supported platforms and minimum software requirements to support this product, see the document titled "Support for the HP BX Transceivers" on the

"HP Mini-GBICs and SFPs" Manuals Web page.

The J9143B connects to the J9142B "downstream" transceiver, or to any IEEE-

standard 1000BASE-BX10-D ("downstream") device. (A 1000-BX-U

transceiver can only connect to a 1000-BX-D product. You cannot connect two

1000-BX-U transceivers together.) Power consumption is 1 watt maximum.

Services

Refer to the HP website at: www.hp.com/networking/services for details on the service-level descriptions and product numbers. For details about services and response times in your area, please contact your local HP sales office.

HP X242 SFP+ SFP+ 1 m **Direct Attach Cable** (J9281B)

Connectivity

Length 3.28 ft. (1 m)

Physical characteristics Weight 0.24 lb. (0.11 kg) the cable with an SFP+

transceiver at each end of the cable

Environment Operating temperature

Operating relative

32°F to 158°F (0°C to 70°C) 5% to 95%, noncondensing

humidity

Nonoperating/Storage

14ºF to 185ºF (-10ºC to 85ºC)

temperature Nonoperating/Storage

relative humidity

5% to 95%, noncondensing

0.04 watts maximum per transceiver end

Altitude up to 10,000 ft. (3 km)

Electrical characteristics Notes

Notes

Electrical Properties

• Cable Characteristic Impedance: 100 ohms

• Crosstalk between pairs: 2% max

• Time delay: 1.31 nsec/ft

Physical Properties

• Cable Diameter: 0.180"

• Minimum Cable Bend Radius: 1.0"

Services Refer to the HP website at www.hp.com/networking/services for details on

> the service-level descriptions and product numbers. For details about services and response times in your area, please contact your local HP sales office.

Accessory Product Details

HP X242 SFP+ SFP+ 3 m **Direct Attach Cable** (J9283B)

Connectivity Length 10 ft. (3 m)

Physical characteristics Weight .49 lb. (0.22 kg), Fully loaded the cable with an

SFP+ transceiver at each end of the cable

Operating temperature **Environment** 32°F to 158°F (0°C to 70°C)

Operating relative

humidity

5% to 95%, noncondensing

Nonoperating/Storage

temperature

14ºF to 185ºF (-10ºC to 85ºC)

Nonoperating/Storage

relative humidity

5% to 95%, noncondensing

Altitude up to 10,000 ft. (3 km)

Electrical characteristics Notes 0.04 watts maximum per transceiver end

Notes Electrical Properties

• Cable Characteristic Impedance: 100 ohms

• Crosstalk between pairs: 2% max

• Time delay: 1.31 nsec/ft

Physical Properties • Cable Diameter: 0.180"

• Minimum Cable Bend Radius: 1.0"

Services Refer to the HP website at www.hp.com/networking/services for details on

the service-level descriptions and product numbers. For details about services

and response times in your area, please contact your local HP sales office.

HP X242 SFP+ SFP+ 7 m **Direct Attach Cable**

(J9285B)

Connectivity Length 22.97 ft. (7 m)

Physical characteristics Weight 1.02 lb., Fully loaded the cable with an SFP+

transceiver at each end of the cable

Environment 32°F to 158°F (0°C to 70°C) Operating temperature Operating relative 5% to 95%, noncondensing

humidity

Nonoperating/Storage

temperature

14ºF to 185ºF (-10ºC to 85ºC)

Nonoperating/Storage

relative humidity

5% to 95%, noncondensing

Altitude up to 10,000 ft. (3 km)

Electrical characteristics Notes 0.04 watts maximum per transceiver end

Notes Electrical Properties

• Cable Characteristic Impedance: 100 ohms

Crosstalk between pairs: 2% max

• Time delay: 1.31 nsec/ft

Physical Properties • Cable Diameter: 0.180"

Minimum Cable Bend Radius: 1.0"

Accessory Product Details

Services

Notes

Refer to the HP website at www.hp.com/networking/services for details on the service-level descriptions and product numbers. For details about services and response times in your area, please contact your local HP sales office.

HP 0.5 m Multimode OM3 Cabling LC/LC Optical Cable

(AJ833A)

Cable type:

 $50/125~\mu m$ (core/cladding) diameter, mulitimode fiber optic, with effective modal bandwidth of 2000 MHz/km as detailed in TIA-492AAAC for distances of up to 300 m

Maximum distance:

10Gbps Transfer Rate (Ethernet): 300m

Cable Specs: Tight buff

Cable Specs: Tight buffered duplex fiber optic multimode OM3 50/125 um fiber optic cable and Ethernet assembly with LC duplex connectors on one end and LC duplex connectors on other end.

- Dimensions: Core diameter: 50 ± 3.0um Cladding diameter: 125 ± 2.0um
 Coating diameter: 245 ± 10um
- Optical glass: Bandwidth: For LED sources: 1500/500 MHz-km @850/1300nm.
- Optical glass: Bandwidth: For Laser sources: 2000/500 MHz-km @850/1300nm. VCSEL Laser sources: 600 / 600 meters @850/1300nm for Gigabit Ethernet compliant links.
- CABLE: The cable is duplex zipcord graded index 50/125um multimode optical fiber and designed to work in both the 850 and 1300 nm wavelength windows.
- BULK CABLE & CABLE ASSEMBLY CONFIGURATION:
- Jacket Material: Riser Grade Low Smoke Zero Halogen thermoplastic.
- Jacket Color: Aqua for OM3 multimode per TIA 598
- Boot Color: White
- Insertion Loss: less than 0.5 dB @ 850 with LED source, 0.003 dB/M added for lengths > 30 meters.
- Maximum Cable attenuation: 3.0 dB/km @ 850 nm, 1.0 dB/Km @ 1310 nm @ 23°C as tested in accordance with EIA 455-46.
- Weight: Air Packed Weight: 1 LB Net Weight: 0.454Kg

Services



Accessory Product Details

HP 1 m Multimode OM3 LC/LC Optical Cable (AJ834A) Cabling

Notes

Cable type:

 $50/125\,\mu m$ (core/cladding) diameter, mulitimode fiber optic, with effective modal bandwidth of 2000 MHz/km as detailed in TIA-492AAAC for distances of up to 300 m

Maximum distance:

10Gbps Transfer Rate (Ethernet): 300m

Cable Specs: Tight buffered duplex fiber optic multimode OM3 50/125 um fiber optic cable and Ethernet assembly with LC duplex connectors on one end and LC duplex connectors on other end.

- Dimensions: Core diameter: 50 ± 3.0um Cladding diameter: 125 ± 2.0um Coating diameter: 245 ± 10um
- Optical Glass Bandwidth: For LED sources: 1500/500 MHz-km @850/1300nm.
- Optical Glass: For Laser sources: 2000/500 MHz-km @850/1300nm.
 VCSEL Laser sources: Shall achieve 600 / 600 meters @850/1300nm for Gigabit Ethernet compliant links.
- CABLE: The cable is duplex zipcord graded index 50/125um multimode optical fiber. The cable is designed to work in both the 850 and 1300 nm wavelength windows.
- BULK CABLE & CABLE ASSEMBLY CONFIGURATION:
- Jacket Material: Riser Grade Low Smoke Zero Halogen thermoplastic.
- Jacket Color: Aqua for OM3 multimode per TIA 598
- Boot Color: White
- Insertion Loss: less than 0.5 dB @ 850 with LED source, 0.003 dB/M added for lengths > 30 meters.
- Maximum Cable attenuation: 3.0 dB/km @ 850 nm, 1.0 dB/Km @ 1310 nm @ 23°C as tested in accordance with EIA 455-46.
- Weight: Air Packed Weight: 1 LB Net Weight: 0.454Kg

Services



Accessory Product Details

HP 2 m Multimode OM3 LC/LC Optical Cable

Notes

Cabling

(AJ835A)

Cable type:

50/125 µm (core/cladding) diameter, mulitimode fiber optic, with effective modal bandwidth of 2000 MHz/km as detailed in TIA-492AAAC for distances of up to 300 m;

Maximum distance:

10Gbps Transfer Rate (Ethernet): 300m

Cable Specs: Tight buffered duplex fiber optic multimode OM3 50/125 um fiber optic cable and Ethernet assembly with LC duplex connectors on one end and LC duplex connectors on other end.

- Dimensions: Core diameter: 50 ± 3.0um Cladding diameter: 125 ± 2.0um Coating diameter: 245 ± 10um
- Optical Glass Bandwidth: For LED sources: 1500/500 MHz-km @850/1300nm.
- Optical Glass: For Laser sources: 2000/500 MHz-km @850/1300nm. VCSEL Laser sources: Shall achieve 600 / 600 meters @850/1300nm for Gigabit Ethernet compliant links.
- CABLE: The cable is duplex zipcord graded index 50/125um multimode optical fiber. The cable is designed to work in both the 850 and 1300 nm wavelength windows.
- BULK CABLE & CABLE ASSEMBLY CONFIGURATION:
- Jacket Material: Riser Grade Low Smoke Zero Halogen thermoplastic.
- Jacket Color: Aqua for OM3 multimode per TIA 598
- Boot Color: White
- Insertion Loss: less than 0.5 dB @ 850 with LED source, 0.003 dB/M added for lengths > 30 meters.
- Maximum Cable attenuation: 3.0 dB/km @ 850 nm, 1.0 dB/Km @ 1310 nm @ 23°C as tested in accordance with EIA 455-46.
- Weight: Air Packed Weight: 1 LB Net Weight: 0.454Kg

Services

Accessory Product Details

HP 5 m Multimode OM3 LC/LC Optical Cable

Cabling

Notes

(AJ836A)

Cable type:

50/125 µm core/cladding) diameter, mulitimode fiber optic, with effective modal bandwidth of 2000 MHz/km as detailed in TIA-492AAAC for distances of up to 300 m;

Maximum distance:

10Gbps Transfer Rate (Ethernet): 300m

Cable Specs: This specification defines the detail requirements for a tight buffered duplex fiber optic multimode OM3 50/125 um fiber optic cable and Ethernet assembly with LC duplex connectors on one end and LC duplex connectors on other end.

- Dimensions: Core diameter: 50 ± 3.0um Cladding diameter: 125 ± 2.0um Coating diameter: 245 ± 10um
- Optical Glass Bandwidth: For LED sources: 1500/500 MHz-km @850/1300nm.
- Optical Glass: For Laser sources: 2000/500 MHz-km @850/1300nm. VCSEL Laser sources: Shall achieve 600 / 600 meters @850/1300nm for Gigabit Ethernet compliant links.
- CABLE: The cable is duplex zipcord graded index 50/125um multimode optical fiber. The cable is designed to work in both the 850 and 1300 nm wavelength windows.
- BULK CABLE & CABLE ASSEMBLY CONFIGURATION:
- Jacket Material: Riser Grade Low Smoke Zero Halogen thermoplastic.
- Jacket Color: Aqua for OM3 multimode per TIA 598
- **Boot Color: White**
- Insertion Loss: less than 0.5 dB @ 850 with LED source, 0.003 dB/M added for lengths > 30 meters.
- Maximum Cable attenuation: 3.0 dB/km @ 850 nm, 1.0 dB/Km @ 1310 nm @ 23°C as tested in accordance with EIA 455-46.
- Weight: Air Packed Weight: 1 LB Net Weight: 0.454Kg

Services



HP 15 m Multimode OM3 Cabling LC/LC Optical Cable

(AJ837A)

Notes

Cable type:

 $50/125 \, \mu m$ (core/cladding) diameter, mulitimode fiber optic, with effective modal bandwidth of 2000 MHz/km as detailed in TIA-492AAAC for distances of up to 300 m;

Maximum distance:

10Gbps Transfer Rate (Ethernet): 300m

Cable Specs: Tight buffered duplex fiber optic multimode OM3 50/125 um fiber optic cable and Ethernet assembly with LC duplex connectors on one end and LC duplex connectors on other end.

- Dimensions: Core diameter: 50 ± 3.0um Cladding diameter: 125 ± 2.0um Coating diameter: 245 ± 10um
- Optical Glass Bandwidth: For LED sources: 1500/500 MHz-km @850/1300nm.
- Optical Glass: For Laser sources: 2000/500 MHz-km @850/1300nm.
 VCSEL Laser sources: Shall achieve 600 / 600 meters @850/1300nm for Gigabit Ethernet compliant links.
- CABLE: The cable is duplex zipcord graded index 50/125um multimode optical fiber. The cable is designed to work in both the 850 and 1300 nm wavelength windows.
- BULK CABLE & CABLE ASSEMBLY CONFIGURATION:
- Jacket Material: Riser Grade Low Smoke Zero Halogen thermoplastic.
- Jacket Color: Aqua for OM3 multimode per TIA 598
- Boot Color: White
- Insertion Loss: less than 0.5 dB @ 850 with LED source, 0.003 dB/M added for lengths > 30 meters.
- Maximum Cable attenuation: 3.0 dB/km @ 850 nm, 1.0 dB/Km @ 1310 nm @ 23°C as tested in accordance with EIA 455-46.
- Weight: Air Packed Weight: 1 LB Net Weight: 0.454Kg

Services



HP 30 m Multimode OM3 Cabling LC/LC Optical Cable

(AJ838A)

Notes

Cable type:

 $50/125 \, \mu m$ (core/cladding) diameter, mulitimode fiber optic, with effective modal bandwidth of 2000 MHz/km as detailed in TIA-492AAAC for distances of up to 300 m:

Maximum distance:

10Gbps Transfer Rate (Ethernet): 300m

Cable Specs: Tight buffered duplex fiber optic multimode OM3 50/125 um fiber optic cable and Ethernet assembly with LC duplex connectors on one end and LC duplex connectors on other end.

- Dimensions: Core diameter: 50 ± 3.0um Cladding diameter: 125 ± 2.0um Coating diameter: 245 ± 10um
- Optical Glass Bandwidth: For LED sources: 1500/500 MHz-km @850/1300nm.
- Optical Glass: For Laser sources: 2000/500 MHz-km @850/1300nm.
 VCSEL Laser sources: Shall achieve 600 / 600 meters @850/1300nm for Gigabit Ethernet compliant links.
- CABLE: The cable is duplex zipcord graded index 50/125um multimode optical fiber. The cable is designed to work in both the 850 and 1300 nm wavelength windows.
- BULK CABLE & CABLE ASSEMBLY CONFIGURATION:
- Jacket Material: Riser Grade Low Smoke Zero Halogen thermoplastic.
- Jacket Color: Aqua for OM3 multimode per TIA 598
- Boot Color: White
- Insertion Loss: less than 0.5 dB @ 850 with LED source, 0.003 dB/M added for lengths > 30 meters.
- Maximum Cable attenuation: 3.0 dB/km @ 850 nm, 1.0 dB/Km @ 1310 nm @ 23°C as tested in accordance with EIA 455-46.
- Weight: Air Packed Weight: 1 LB Net Weight: 0.454Kg

Services



HP 50 m Multimode OM3 Cabling LC/LC Optical Cable

(AJ839A)

Notes

Cable type:

 $50/125 \, \mu m$ (core/cladding) diameter, mulitimode fiber optic, with effective modal bandwidth of 2000 MHz/km as detailed in TIA-492AAAC for distances of up to 300 m;

Maximum distance:

10Gbps Transfer Rate (Ethernet): 300m

Cable Specs: Tight buffered duplex fiber optic multimode OM3 50/125 um fiber optic cable and Ethernet assembly with LC duplex connectors on one end and LC duplex connectors on other end.

- Dimensions: Core diameter: 50 ± 3.0um Cladding diameter: 125 ± 2.0um Coating diameter: 245 ± 10um
- Optical Glass Bandwidth: For LED sources: 1500/500 MHz-km @850/1300nm.
- Optical Glass: For Laser sources: 2000/500 MHz-km @850/1300nm.
 VCSEL Laser sources: Shall achieve 600 / 600 meters @850/1300nm for Gigabit Ethernet compliant links.
- CABLE: The cable is duplex zipcord graded index 50/125um multimode optical fiber. The cable is designed to work in both the 850 and 1300 nm wavelength windows.
- BULK CABLE & CABLE ASSEMBLY CONFIGURATION:
- Jacket Material: Riser Grade Low Smoke Zero Halogen thermoplastic.
- Jacket Color: Aqua for OM3 multimode per TIA 598
- Boot Color: White
- Insertion Loss: less than 0.5 dB @ 850 with LED source, 0.003 dB/M added for lengths > 30 meters.
- Maximum Cable attenuation: 3.0 dB/km @ 850 nm, 1.0 dB/Km @ 1310 nm @ 23°C as tested in accordance with EIA 455-46.
- Weight: Air Packed Weight: 1 LB Net Weight: 0.454Kg

Services



HP Premier Flex LC/LC Multi-mode OM4 2 fiber 1m Cable (QK732A) Notes

Cable Specs: Graded-index, "bendable" fiber optic multimode OM3+ 50/125um duplex cable and Ethernet assembly with LC duplex connectors on each end.

- \bullet Core Diameter: 50um \pm 3um, Cladding diameter: 125um \pm 2um; Coating diameter: 245 \pm 10um
- Bandwidth: 3000 MHz-km @ 850nm (Laser)
- Jacket Color: Blue
- Jacket Material: Riser Grade Low Smoke Zero Halogen (LSZH) thermoplastic
- · Boot Color: White
- Outer Jacket Print: HP PremierFlex OM3+ Fiber Optic Cable, 50/125um, Type OFNR (UL), LSZH, cUL, OFN FT4, ROHS. Cable also has a longitudinal white stripe that runs the entire length of the cable.
- \bullet Insertion Loss: Less than 0.5dB @ 850nm with LED source, 0.003dB/m added for lengths >30m
- Maximum Cable Attenuation: 3.0 dB/km @ 850nm, 1.0 dB/km @ 1310nm @ 23°C as tested in accordance with EIA 455-45

Services

Refer to the HP website at www.hp.com/networking/services for details on the service-level descriptions and product numbers. For details about services and response times in your area, please contact your local HP sales office.

HP Premier Flex LC/LC Multi-mode OM4 2 fiber 2m Cable (QK733A) Notes

Cable Specs: Graded-index, "bendable" fiber optic multimode OM3+ 50/125um duplex cable and Ethernet assembly with LC duplex connectors on each end.

- Core diameter: 50um ±3um, Cladding diameter: 125um ±2um; Coating diameter: 245 ± 10um
- Bandwidth: 3000 MHz-km @ 850nm (Laser)
- Jacket Color: Blue
- Jacket Material: Riser Grade Low Smoke Zero Halogen (LSZH) thermoplastic
- . Boot Color: White
- Outer Jacket Print: HP PremierFlex OM3+ Fiber Optic Cable, 50/125um, Type OFNR (UL), LSZH, cUL, OFN FT4, ROHS. Cable also has a longitudinal white stripe that runs the entire length of the cable.
- Insertion Loss: Less than 0.5dB @ 850nm with LED source, 0.003dB/m added for lengths >30m
- Maximum Cable Attenuation: 3.0 dB/km @ 850nm, 1.0 dB/km @ 1310nm @ 23°C as tested in accordance with EIA 455-45

Services

HP Premier Flex LC/LC Multi-mode OM4 2 fiber 5m Cable (QK734A) Notes

Cable Specs: Graded-index, "bendable" fiber optic multimode OM3+ 50/125um duplex cable and Ethernet assembly with LC duplex connectors on each end.

- Core diameter: 50um ±3um, Cladding diameter: 125um ±2um; Coating diameter: 245 ± 10um
- Bandwidth: 3000 MHz-km @ 850nm (Laser)
- Jacket Color: Blue
- Jacket Material: Riser Grade Low Smoke Zero Halogen (LSZH) thermoplastic
- · Boot Color: White
- Outer Jacket Print: HP PremierFlex OM3+ Fiber Optic Cable, 50/125um, Type OFNR (UL), LSZH, cUL, OFN FT4, ROHS. Cable also has a longitudinal white stripe that runs the entire length of the cable.
- \bullet Insertion Loss: Less than 0.5dB @ 850nm with LED source, 0.003dB/m added for lengths >30m
- Maximum Cable Attenuation: 3.0 dB/km @ 850nm, 1.0 dB/km @ 1310nm @ 23°C as tested in accordance with EIA 455-45

Services

Refer to the HP website at www.hp.com/networking/services for details on the service-level descriptions and product numbers. For details about services and response times in your area, please contact your local HP sales office.

HP Premier Flex LC/LC Multi-mode OM4 2 fiber 15m Cable (QK735A) Notes

Cable Specs: Graded-index, "bendable" fiber optic multimode OM3+ 50/125um duplex cable and Ethernet assembly with LC duplex connectors on each end.

- Core diameter: 50um ±3um, Cladding diameter: 125um ±2um; Coating diameter: 245 ± 10um
- Bandwidth: 3000 MHz-km @ 850nm (Laser)
- Jacket Color: Blue
- Jacket Material: Riser Grade Low Smoke Zero Halogen (LSZH) thermoplastic
- . Boot Color: White
- Outer Jacket Print: HP PremierFlex OM3+ Fiber Optic Cable, 50/125um, Type OFNR (UL), LSZH, cUL, OFN FT4, ROHS. Cable also has a longitudinal white stripe that runs the entire length of the cable.
- \bullet Insertion Loss: Less than 0.5dB @ 850nm with LED source, 0.003dB/m added for lengths >30m
- Maximum Cable Attenuation: 3.0 dB/km @ 850nm, 1.0 dB/km @ 1310nm @ 23°C as tested in accordance with EIA 455-45

Services

HP Premier Flex LC/LC Multi-mode OM4 2 fiber 30m Cable (QK736A) Notes

Cable Specs: Graded-index, "bendable" fiber optic multimode OM3+ 50/125um duplex cable and Ethernet assembly with LC duplex connectors on each end.

- Core diameter: 50um ±3um, Cladding diameter: 125um ±2um; Coating diameter: 245 ± 10um
- Bandwidth: 3000 MHz-km @ 850nm (Laser)
- Jacket Color: Blue
- Jacket Material: Riser Grade Low Smoke Zero Halogen (LSZH) thermoplastic
- · Boot Color: White
- Outer Jacket Print: HP PremierFlex OM3+ Fiber Optic Cable, 50/125um, Type OFNR (UL), LSZH, cUL, OFN FT4, ROHS. Cable also has a longitudinal white stripe that runs the entire length of the cable.
- \bullet Insertion Loss: Less than 0.5dB @ 850nm with LED source, 0.003dB/m added for lengths >30m
- Maximum Cable Attenuation: 3.0 dB/km @ 850nm, 1.0 dB/km @ 1310nm @ 23°C as tested in accordance with EIA 455-45

Services

Refer to the HP website at www.hp.com/networking/services for details on the service-level descriptions and product numbers. For details about services and response times in your area, please contact your local HP sales office.

HP Premier Flex LC/LC Multi-mode 0M4 2 fiber 50m Cable (QK737A) Notes

Cable Specs: Graded-index, "bendable" fiber optic multimode OM3+ 50/125um duplex cable and Ethernet assembly with LC duplex connectors on each end.

- Core diameter: 50um ±3um, Cladding diameter: 125um ±2um; Coating diameter: 245 ± 10um
- Bandwidth: 3000 MHz-km @ 850nm (Laser)
- Jacket Color: Blue
- Jacket Material: Riser Grade Low Smoke Zero Halogen (LSZH) thermoplastic
- · Boot Color: White
- Outer Jacket Print: HP PremierFlex OM3+ Fiber Optic Cable, 50/125um, Type OFNR (UL), LSZH, cUL, OFN FT4, ROHS. Cable also has a longitudinal white stripe that runs the entire length of the cable.
- \bullet Insertion Loss: Less than 0.5dB @ 850nm with LED source, 0.003dB/m added for lengths >30m
- Maximum Cable Attenuation: 3.0 dB/km @ 850nm, 1.0 dB/km @ 1310nm @ 23°C as tested in accordance with EIA 455-45

Services

Accessory Product Details

| HP BLc SFP+ 0.5m 10GbE |
|------------------------|
| Copper Cable (487649- |
| B21) |

Connectivity Length 1.64 ft. (0.5 m)

Physical characteristics Weight .18 lb. (0.08 kg) the cable with an SFP+

transceiver at each end of the cable

Environment Operating temperature 32°F to 158°F (0°C to 70°C)

Operating relative

humidity

5% to 95%, noncondensing

Nonoperating/Storage

temperature

14°F to 185°F (-10°C to 85°C)

Nonoperating/Storage

relative humidity

5% to 95%, noncondensing

Altitude up to 10,000 ft. (3 km)

Electrical characteristics Notes 0.04 watts maximum per transceiver end

Notes Electrical Properties

Cable Characteristic Impedance: 100 ohms

• Crosstalk between pairs: 2% max

• Time delay: 1.31 nsec/ft **Physical Properties** • Cable Diameter: 0.180"

Minimum Cable Bend Radius: 1.0"

Services Refer to the HP website at: www.hp.com/networking/services for details on

> the service-level descriptions and product numbers. For details about services and response times in your area, please contact your local HP sales office.

HP BLc SFP+ 1m 10GbE Copper Cable (487652-B21)

Connectivity Length 3.28 ft. (1 m)

Physical characteristics Weight .24 lb. (0.11 kg) the cable with an SFP+

transceiver at each end of the cable

Environment Operating temperature 32°F to 158°F (0°C to 70°C)

Operating relative

humidity

5% to 95%, noncondensing

Nonoperating/Storage 14°F to 185°F (-10°C to 85°C)

temperature

Nonoperating/Storage

5% to 95%, noncondensing

relative humidity Altitude up to 10,000 ft. (3 km)

Electrical characteristics Notes 0.04 watts maximum per transceiver end

Notes Electrical Properties

Cable Characteristic Impedance: 100 ohms

• Crosstalk between pairs: 2% max

• Time delay: 1.31 nsec/ft **Physical Properties** • Cable Diameter: 0.180"

• Minimum Cable Bend Radius: 1.0"

Services Refer to the HP website at: www.hp.com/networking/services for details on

> the service-level descriptions and product numbers. For details about services and response times in your area, please contact your local HP sales office.

Accessory Product Details

| HP BLc SFP+ 3m 10GbE |
|------------------------------|
| Copper Cable (487655- |
| B21) |

| Connectivity | Length | 9.84 ft. (3 m) |
|--------------|--------|----------------|
|--------------|--------|----------------|

Physical characteristics Weight 0.49 lb. (0.22 kg) the cable with an SFP+

transceiver at each end of the cable

Environment Operating temperature 32°F to 158°F (0°C to 70°C)

Operating relative 5% to 95%, noncondensing humidity

Nonoperating/Storage 14°F to 185°F (-10°C to 85°C)

temperature
Nonoperating/Storage 5% to 95%, noncondensing

relative humidity
Altitude up to 10,000 ft. (3 km)

Electrical characteristics Notes 0.04 watts maximum per transceiver end

Notes Electrical Properties

Cable Characteristic Impedance: 100 ohms
Crosstalk between pairs: 2% max

Time delay: 1.31 nsec/ft Physical Properties
Cable Diameter: 0.180"

Minimum Cable Bend Radius: 1.0"

Services Refer to the HP website at: www.hp.com/networking/services for details on

the service-level descriptions and product numbers. For details about services and response times in your area, please contact your local HP sales office.

HP BLc SFP+ 5m 10GbE Copper Cable (537963-B21) **Connectivity** Length 16.40 ft. (5 m)

temperature

Physical characteristics Weight 0.75 lb. (0.34 kg) the cable with an SFP+

transceiver at each end of the cable

Environment Operating temperature 32°F to 158°F (0°C to 70°C)
Operating relative 5% to 95%, noncondensing

Operating relative 5% to 95%, noncondensing humidity

Nonoperating/Storage 14°F to 185°F (-10°C to 85°C)

Nonoperating/Storage 5% to 95%, noncondensing relative humidity

Altitude up to 10,000 ft. (3 km)

Electrical characteristics Notes 0.04 watts maximum per transceiver end

Notes Electrical Properties

Cable Characteristic Impedance: 100 ohms
Crosstalk between pairs: 2% max

• Time delay: 1.31 nsec/ft

Physical Properties
• Cable Diameter: 0.180"

• Minimum Cable Bend Radius: 1.0"

Accessory Product Details

Services Refer to the HP website at: www.hp.com/networking/services for details on

> the service-level descriptions and product numbers. For details about services and response times in your area, please contact your local HP sales office.

HP BLc SFP+ 7m 10GbE Copper Cable (487658-B21)

Connectivity Length 22.96 ft. (7 m)

Physical characteristics Weight 1.01 lb. (0.46 kg) the cable with an SFP+

transceiver at each end of the cable

32°F to 158°F (0°C to 70°C) **Environment** Operating temperature

> Operating relative 5% to 95%, noncondensing

humidity

14°F to 185°F (-10°C to 85°C) Nonoperating/Storage

temperature

Nonoperating/Storage 5% to 95%, noncondensing relative humidity

Altitude up to 10,000 ft. (3 km)

Electrical characteristics Notes 0.04 watts maximum per transceiver end

Notes Electrical Properties

• Cable Characteristic Impedance: 100 ohms

Crosstalk between pairs: 2% max

• Time delay: 1.31 nsec/ft **Physical Properties** Cable Diameter: 0.180"

Minimum Cable Bend Radius: 1.0"

Services Refer to the HP website at: www.hp.com/networking/services for details on

> the service-level descriptions and product numbers. For details about services and response times in your area, please contact your local HP sales office.

HP 620

Redundant/External Power Supply (J8696A) **Ports** 2 redundant power supply ports

Restrictions: 195 W available per port

2 external power supply ports

Restrictions: 398 W available per port

Physical characteristics Dimensions 15.4(d) x 17.4(w) x 1.73(h) in. (39.12 x 44.2 x 4.39

cm) (1U height)

Weight 15.2 lb. (6.89 kg)

Mounting Mounts in an EIA-standard 19 in. telco rack or equipment cabinet (hardware

included); horizontal surface mounting only

Environment Operating temperature 32°F to 131°F (0°C to 55°C)

15% to 95% @ 104°F (40°C), noncondensing Operating relative

humidity

Nonoperating/Storage -40°F to 158°F (-40°C to 70°C)

temperature

Nonoperating/Storage

relative humidity

15% to 90% @ 149°F (65°C), noncondensing



Accessory Product Details

Altitude up to 10,000 ft. (3 km)

Acoustic LwA per ISO 7779: 54.2 dB

Electrical characteristics Maximum heat 400 BTU/hr (422 kJ/hr), for the actual 620 itself.

dissipation PoE-powered device heat dissipation assumed to

be outside the 620.

Voltage 100-127/200-240 VAC

 Current
 16/8 A

 Maximum power rating
 1440 W

 RPS power
 390 W

 PoE power
 796 W

 RPS
 12 V

 PoE
 -50 V

 Frequency
 50/60 Hz

Notes Maximum power rating and maximum heat

dissipation are the worst-case theoretical maximum numbers provided for planning the infrastructure with fully loaded PoE (if equipped), 100% traffic, all ports plugged in, and all modules

populated.

Above figures are for maximum RPS and PoE

power being supplied to two switches

simultaneously. 200 - 240 V power cords shipped with the 620 have a wall plug rated as close to 13

A as specific country standards allow.

 Safety
 CSA 22.2 No. 60950; EN 60950/IEC 60950; UL 60950

 Emissions
 FCC Class A; VCCI Class A; EN 55022/CISPR 22 Class A

Immunity EN EN 55024, CISPR 24

ESD IEC 61000-4-2

Radiated IEC 61000-4-3

EFT/Burst IEC 61000-4-4

Surge IEC 61000-4-5

Conducted IEC 61000-4-6

Power frequency IEC 61000-4-8

magnetic field

Voltage dips and IEC 61000-4-11

interruptions

Harmonics EN 61000-3-2, IEC 61000-3-2 **Flicker** EN 61000-3-3, IEC 61000-3-3

Management Unmanaged power supply; provides information via LEDs (LEDs repeated on

front and back panel) or through port interfaces of attached devices



Accessory Product Details

Notes The 620 supports the HP Switch 2900 Series (RPS) and 3500yl Series

(RPS/PoE), as well as 6200yl (RPS) switches. The HP Switch 5400zl Series is

not supported.

The 620 includes four 2 m RPS/EPS cables. These cables can be used to carry

either RPS or PoE power to the switch being powered.

Services 3-year, 4-hour onsite, 13x5 coverage for hardware (U9270E)

3-year, 4-hour onsite, 24x7 coverage for hardware (U9271E) 4-year, 4-hour onsite, 13x5 coverage for hardware (UR854E) 4-year, 4-hour onsite, 24x7 coverage for hardware (UR855E) 5-year, 4-hour onsite, 13x5 coverage for hardware (UR857E) 5-year, 4-hour onsite, 24x7 coverage for hardware (UR858E)

3 Yr 6 hr Call-to-Repair Onsite (UW371E) 4 Yr 6 hr Call-to-Repair Onsite (UW372E) 5 Yr 6 hr Call-to-Repair Onsite (UW373E)

Refer to the HP website at: www.hp.com/networking/services for details on the service-level descriptions and product numbers. For details about services and response times in your area, please contact your local HP sales office.

HP 630 Redundant and/or Physical characteristics External Power Supply

(J9443A)

Dimensions 15(d) x 8.5(w) x 1.73(h) in. (38.1 x 21.59 x 4.39

cm) (1U height)

Weight 7.9 lb. (3.58 kg)

Environment Operating temperature 32°F to 131°F (0°C to 55°C)

Operating relative 15% to 95% @ 104°F (40°C), noncondensing

humidity

Nonoperating/Storage -40°F to 158°F (-40°C to 70°C)

temperature
Nonoperating/Storage

relative humidity

Altitude up to 10,000 ft. (3 km)

Acoustic Power: 54.2 dB; ISO 7779, ISO 9296

Electrical characteristics Maximum heat 535 BTU/hr (564.42 kJ/hr), for the actual 630

dissipation power supply. PoE-powered device heat

dissipation assumed to be outside the 630 power

15% to 90% @ 149°F (65°C), noncondensing

supply.

Voltage 100-127/200-240 VAC

Current 8/4 A

Maximum power rating 740 W

PoE power 398 W

RPS power 185 W

PoE power 398 W

Frequency 50/60 Hz

Notes Maximum power rating and maximum heat

dissipation are the worst-case theoretical maximum numbers provided for planning the



Accessory Product Details

infrastructure with fully loaded PoE (if equipped), 100% traffic, all ports plugged in, and all modules populated.

PoE Power is the power supplied by the internal power supply, it is dependent on the type and quantity of power supplies and may be supplemented with the use of a External Power Supply (EPS).

200-240 V power cords shipped with the 630 power supply have a wall plug rated as close to 13 A as specific country standards allow.

The HP 630 RPS/EPS supports the HP 2910al and 3500yl-PoE+ Switches. The

HP Switch 5400zl Series is not supported.

The 630 RPS/EPS includes two 2-m RPS/EPS cables, which can bes used to

carry either RPS or PoE+ power to the switch.

Minimum software versions required: 2910al PoE+ switches require W.14.35

or later and 3500yl-PoE+ switches require K.14.52 or later

Services 3-year, 4-hour onsite, 13x5 coverage for hardware (U9270E)

3-year, 4-hour onsite, 24x7 coverage for hardware (U9271E) 4-year, 4-hour onsite, 13x5 coverage for hardware (UR854E) 4-year, 4-hour onsite, 24x7 coverage for hardware (UR855E) 5-year, 4-hour onsite, 13x5 coverage for hardware (UR857E) 5-year, 4-hour onsite, 24x7 coverage for hardware (UR858E)

3 Yr 6 hr Call-to-Repair Onsite (UW371E) 4 Yr 6 hr Call-to-Repair Onsite (UW372E) 5 Yr 6 hr Call-to-Repair Onsite (UW373E)

Refer to the HP website at: www.hp.com/networking/services for details on the service-level descriptions and product numbers. For details about services and response times in your area, please contact your local HP sales office.

HP X410 1U Universal 4post Rack Mounting Kit

(J9583A)

Notes

Notes

The rack mounting kit supports the 1U, full width switches in the following switch series and the power supply: V1810 Series, E2510 Series, E2520 Series, E2610 Series, E2810 Series, E2910 Series, E3500 Series, and the E620 Power Supply

This universal rack mounting kit is design to fit the following racks: HP 10K 10642, HP 10K 10842, Panduit CN, Panduit CS, Wrightline Vantage S2, APC Netshelter 600mm, and APC Netshelter 800mm. It may well fit many other brands and models too.

Services



Accessory Product Details

To learn more, visit: www.hp.com/networking

© Copyright 2008-2013 Hewlett-Packard Development Company, L.P. The information contained herein is subject to change without notice. The only warranties for HP products and services are set forth in the express warranty statements accompanying such products and services. Nothing herein should be construed as constituting an additional warranty. HP shall not be liable for technical or editorial errors or omissions contained herein.

