

PRIMERGY RX100 S8

System configurator and order-information guide

June 2014

Contents

Instructions

Configuration diagram

Configurator

- 0 System software
- I Basic unit
- II Processor
- III Memory
- IV Riser Card
- V Graphics
- VI Energy Star
- VII Accessible drives
- VIII Hard disk drives
- IX SCSI / SAS controller
- X Disk array
- XI Communication/Network
- XII System Management Products (RemoteView)
- XIII Miscellaneous
- XIV Country specific power cord
- XV Windows Server OS

Change report



PRIMERGY Server

Instructions


This document contains basic product and configuration information that will enable you to configure your system via PC-/System-Architect

Only these tools will ensure a fast and proper configuration of your PRIMERGY server or your complete PRIMERGY Rack system.

You can configure your individual PRIMERGY server in order to adjust your specific requirements.

The System configurator is divided into several chapters that are identical to the current price list and PC-/System-Architect.

Please follow the lines. If there is a junction, you can choose which way or component you would like to take. Go through the configurator by following the lines from the top to the bottom.



In one chapter you can only select as many components (here 4x) as the arrow indicates.



Please note that there are information symbols which indicate necessary information.



Further information in the internet see:

http://ts.fujitsu.com/products/standard_servers/index.html (internet)

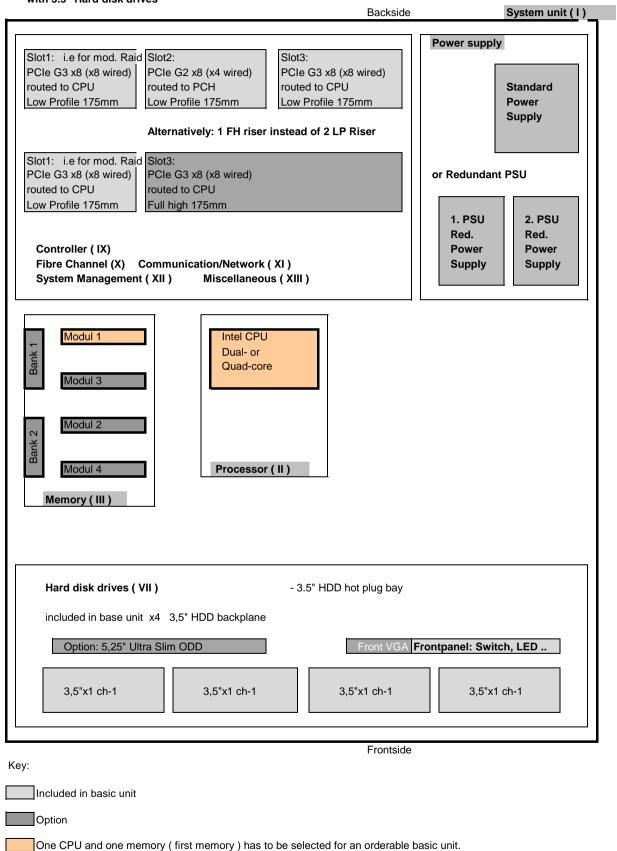
https://partners.ts.fujitsu.com/com/order-supply/configurators/primergy_config/current/Pages/default.aspx

(extranet)

Prices and availability see price list and PC-/System-Architect. Subject to change and errors excepted.

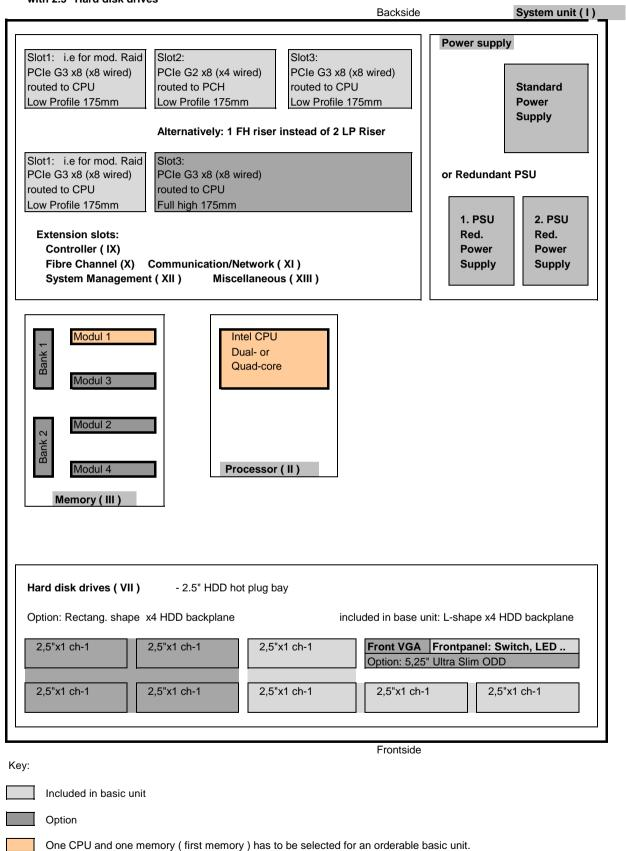
Configuration diagram PRIMERGY RX100 S8

with 3.5" Hard disk drives



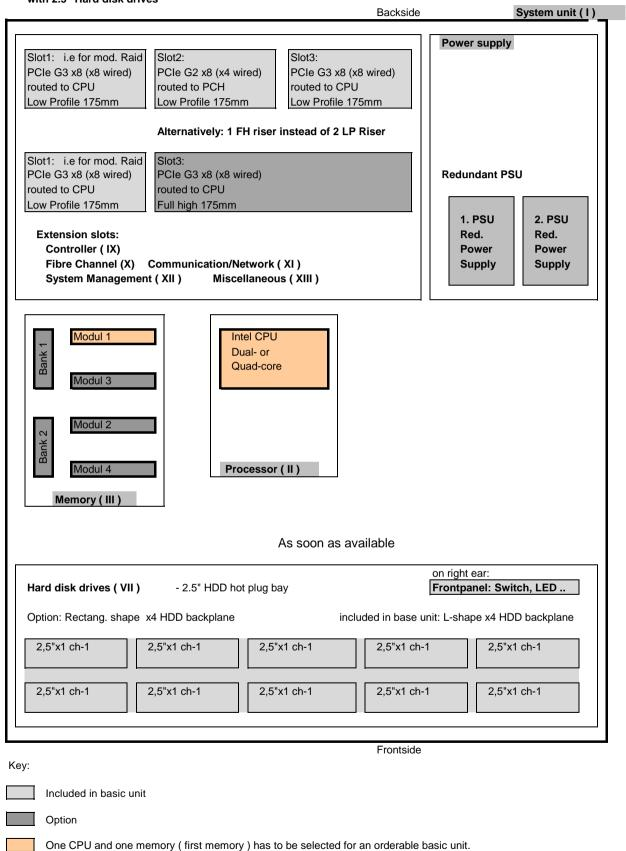
Configuration diagram PRIMERGY RX100 S8

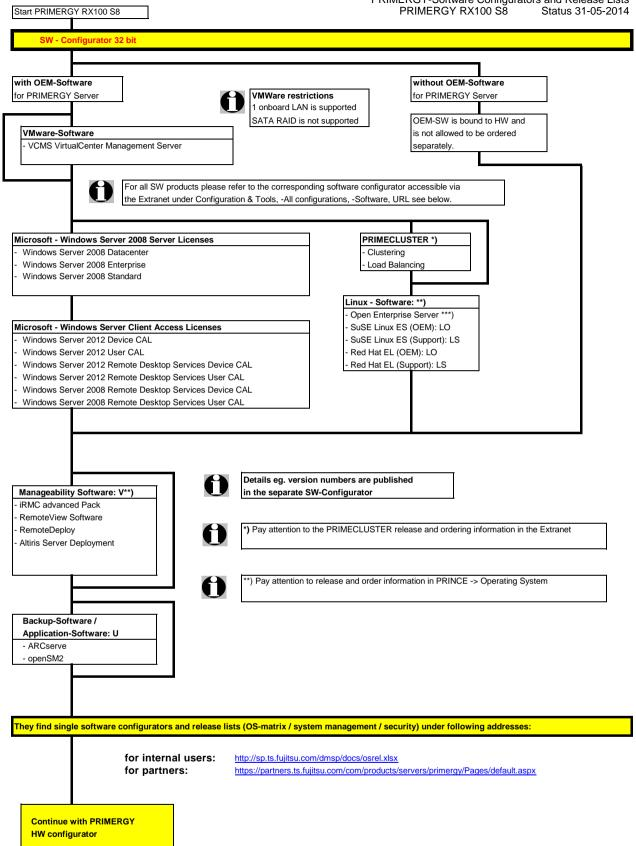
with 2.5" Hard disk drives

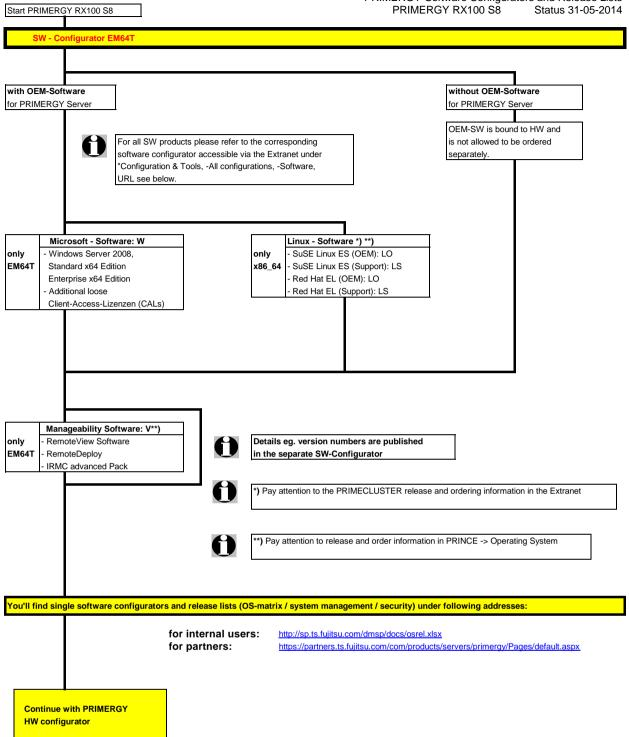


Configuration diagram PRIMERGY RX100 S8

with 2.5" Hard disk drives









System unit including:

- 1 power supply (Standard Ps with 300W or two hot plug PSU with 450W)

Fans - Fans for Power Supply and Chassis

4x non hot-plug fans in standard PSU base unit, 5 fans with 1 of 5 redundancy in hotplug PSU base unit

Drives / Bays

- 4 bays 3.5" for hot-plug HDDs or
- 4 or 8 bays 2.5" for hot-plug HDDs or
- 10 bays 2.5" for hot-plug HDDs (as soon as available)
- 1 bay for optional SATA ODD (not for 10x 2,5" HDD)
 1 bay for Front VGA (not for 10x 2,5" HDD)

For indication of a failed component via LED's

Simultaneously components are marked which can be replaced by the customer.

This LEDs can be dispalyed during service even without mains connection.

Front VGA

- Mono Processor Board with LGA1155 socket and Intel® C202 (codenamed Bromolow Cougar Point Essential) (s. section II)
- Ip Slot 1 (left): PCle Gen3 x8 from CPU (mech x8), Ip Slot 2 (middle): PCle Gen2 x4 from PCH (mech x8) (Ip = low profile)
- Ip Slot 3 (right = near to PSU) : PCle Gen3 x8 from CPU (mech x8)
- Slot 3 and Slot 2's riser can be replaced by another riser to support 1 full hight PCIe Gen3 x8 from CPU (mech x8)
- 4 memory slots (s. section III)
- SATA RAID on-board or SAS RAID controller in slot 1 (s. section IX) slot 1
- 2x 1 Gbit Ethernet LAN Intel 82579 (Lewisville) + RTL8211E on-board with ToE and iSCSI boot integrated in System BIOS as selectable option
- iRMC S4 (integrated Remote Management Controller) on-board server management controller with dedicated 10/100/1000 Mbit Service LAN-port and integrated graphics controller
 The Service LAN-port can be switched alternatively on standard Gbit LAN port 1 (shared mode)

- Graphics Controller integrated in iRMC S4 (integrated Remote Management Controller): 1600x1200x16bpp 60Hz, 1280x1024x16bpp 60Hz, 1024x768x32bpp 75Hz, 800x600x32bpp 85Hz, 640x480x32bpp 85Hz

(1280x1024x24bpp 60Hz only possible if local monitor or remote video redirection is off)

Interfaces:

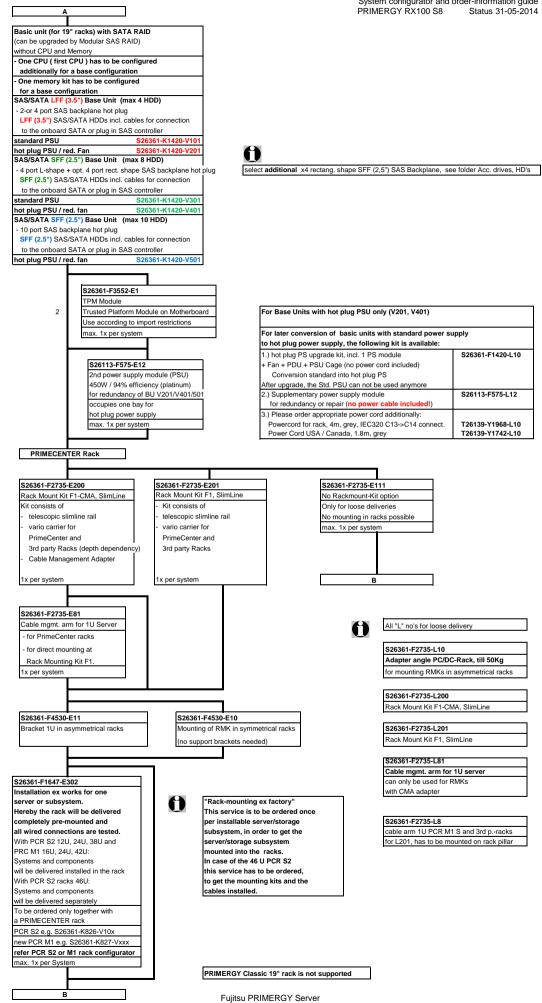
- 1x RS-232-C (serial, 9 pins) (usable for BMC or OS or shared)
- 1x VGA (15 pins), 1x Front VGA optional 4x USB 2.0 (UHCI) with 480MBit/s (2x external rear, 2x internal)
- 4x USB 3.0 (UHCl) with 5 GBit/s (2x external rear, 2x external frontside)
- 2x LAN RJ45 (1x shared), 1x Service-LAN RJ45

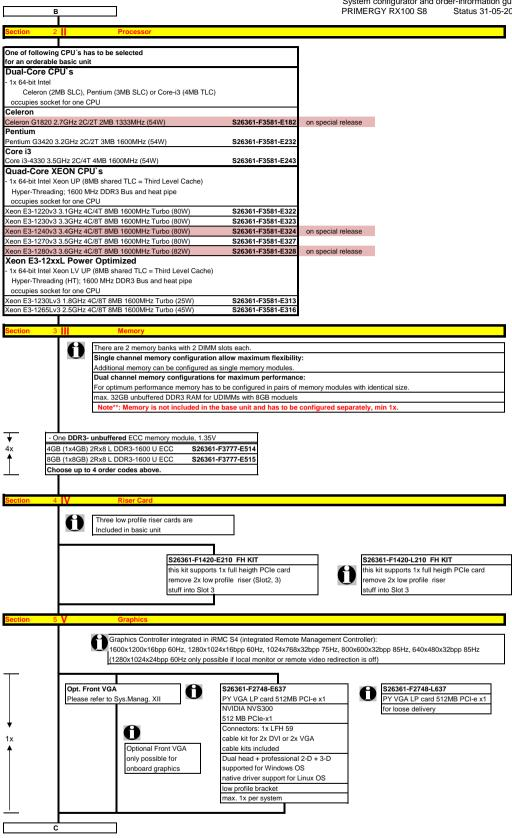
- . SATA cable for ODD
- 2. SATA/SAS cables for up to 4 HDDs


- ServerView Suite Software package incl. ServerStart, ServerBooks, Management Software and Updates
- Documentation engl. (multilingual on CD)

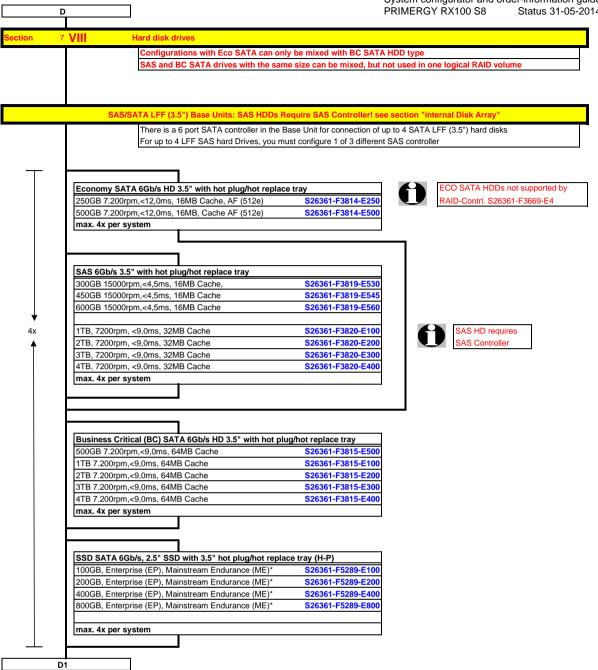


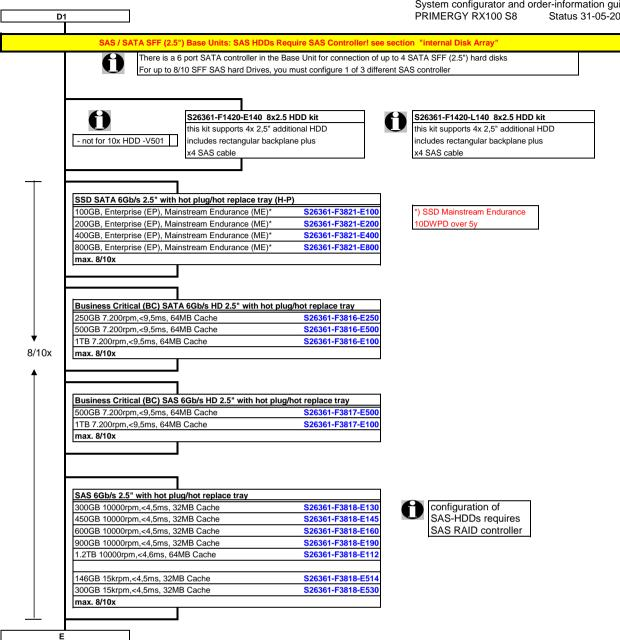
lote: Rack Mounting kit and Power Cord for PRIMERGY RX100 S8 is not included in the basic unit and as to be configured separately



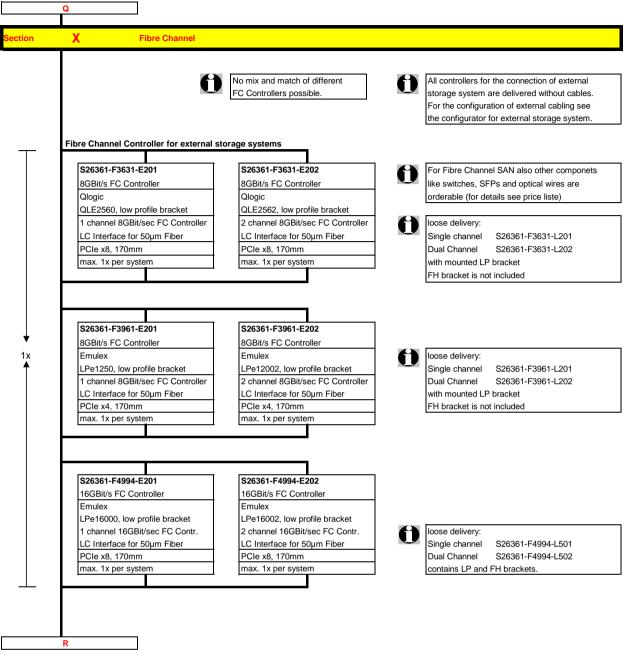


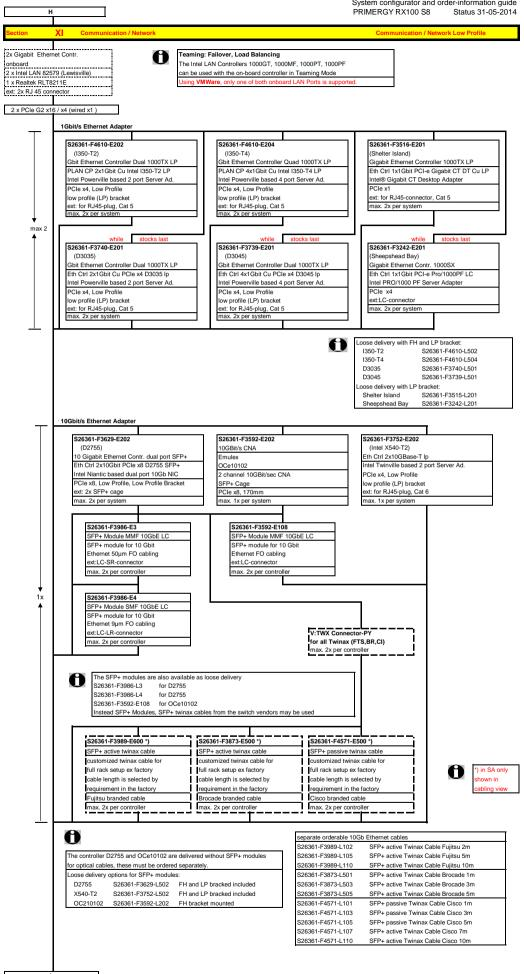







н







Microsoft Windows Server 2012 (OEM)


Windows Server 2012 Datacenter, Standard, Foundation, and Windows Storage Server Standard products are multilingual and include the following languages: English (default), German, French, Italian, Japanese, and Spanish. Arab, Bok-mal, Brazilian Portuguese, Bulgarian, Croatian, Czech, Danish, Dutch, Estonian, Finnish, Greek, Hebrew, Hargarian, Korean, Latvian, Lithuanian, Polish, Portu-guese, Romanian, Russian, Serbian Latin, Slovak, Slovenian, Swedish, Thai, Turkish, and Ukrainian language packs are available from Fujitsu on an optional, separate Fujitsu branded Windows Server 2012 Langue Pack Supplement DVD for Windows Server 2012 and ROK. This Supplement DVD lets end users add their choice of additional languages to their installation.

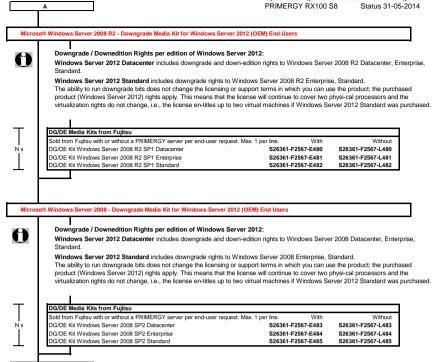
Windows Server 2012 Essentials: This product is multilingual and includes the following languages: English, German, Japanese, French, Soanish, Italian, Dutch, Polish, Portuguese

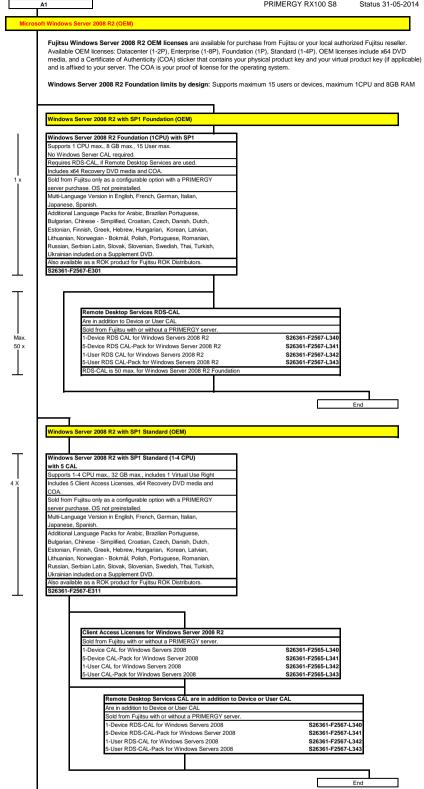
French, Spanish, Italian, Dutch, Polish, Portuguese.
The Windows Server 2012 Language Pack Supplement DVD does not work with this product.

Windows Server 2012 Foundation limits by design: Supports maximum 15 users or devices, maximum 1CPU and 32GB RAM

Windows Server 2012 Essentials limits by design: Supports max. 25 users and 50 devices, max. 2 CPU, 64GB RAM Windows Server 2012 Essentials - components excluded from this release: FC (Fibre Channel), FCoE (Fibre Channel over Ethernet), and IB (Infilihand) controllers are not released for this product.

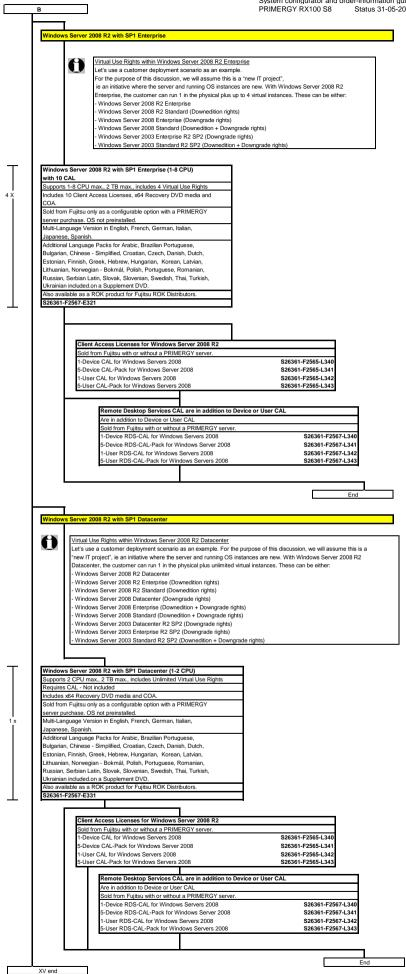






В

Fujitsu PRIMERGY Server 21 of 23



Fujitsu PRIMERGY Server 22 of 23

Change Report

Date	Order number	Changes
2014-05-22		comment front Service LAN removed
2014-04-07	S26361-F3752-E202	max 1x per System
2014-03-26	S26361-F3628-E201	max 2x per system from 05/2014
2014-03-17	S26361-F3739-E201	phase out
2014-03-17	S26361-F3740-E201	phase out
2014-03-17	S26361-F3610-E202	EOL
2014-03-07	S26361-F3554-E8	changed comment to x8 PCIe
2014-03-07	S26361-F3554-E512	changed comment to x8 PCIe
2014-01-29		changed pictures coverpage, added 10x HDD variant
2014-01-17		add CCC restrictions
2014-01-10	S26361-F3581-E182	Added Celeron CPU (SR only)
2013-12-13	Kommentar Base Unit	change from 1x internal USB 2.0 to 2x internal USB 2.0
2013-12-13	Advanced Themal design	exclude S26361-F3554-E8
2013-12-03	S26361-F2735-L7	removed optional lateral cable management
2013-10-24		comment added for RMK S26361-F2735-E200
2013-10-24		comment for onboard LAN changed, seel folder baseunit, Comm Network
2013-10-23	S26361-F3669-E170	remove 55cm short FBU cable (-E155), use 70cm part
2013-10-18	optional USB Comps	no longer available
2013-10-16	S26361-F4610-E202 / -E204	added new 1Gb NICs from Intel
2013-10-01		First release